



**Spec No.: DS-30-98-064** Effective Date: 06/04/2010

Revision: A

**LITE-ON DCC** 

**RELEASE** 

BNS-OD-FC001/A4

## Property of Lite-On Only

### **FEATURES**

- \*0.52 inch (13.2 mm) DIGIT HEIGHT.
- \*CONTINUOUS UNIFORM SEGMENTS.
- \*LOW POWER REQUIREMENT.
- \*EXCELLENT CHARACTERS APPEARANCE.
- \*HIGH BRIGHTNESS & HIGH CONTRAST.
- \*WIDE VIEWING ANGLE.
- \* SOLID STATE RELIABILITY.
- \*CATEGORIZED FOR LUMINOUS INTENSITY.

### **DESCRIPTION**

The LTS-547AE is a 0.52 inch (13.2 mm) digit height single digit seven-segment display. This device utilizes red orange LED chips, which are made from GaAsP on a transparent GaP substrate, and has a gray face and white segments.

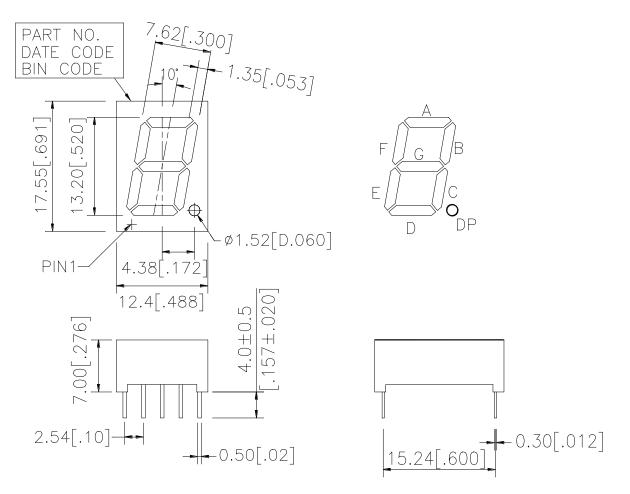
### **DEVICE**

PART NO.	DESCRIPTION			
Red Orange	Common Cathode			
LTS-547AE	Rt. Hand Decimal			

PART NO.: LTS-547AE PAGE: 1 of 5

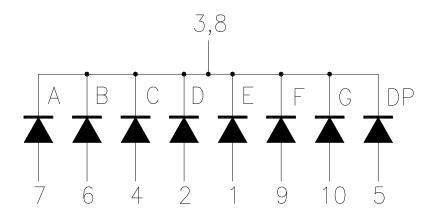
Property of Lite-On Only

### **PACKAGE DIMENSIONS**



NOTES: All dimensions are in millimeters. Tolerances are ± 0.25 mm (0.01") unless otherwise noted.

## INTERNAL CIRCUIT DIAGRAM



PART NO.: LTS-547AE PAGE: 2 of 5

**Property of Lite-On Only** 

## **PIN CONNECTION**

No.	CONNECTION
1	ANODE E
2	ANODE D
3	COMMON CATHODE
4	ANODE C
5	ANODE D.P.
6	ANODE B
7	ANODE A
8	COMMON CATHODE
9	ANODE F
10	ANODE G

PART NO.: LTS-547AE PAGE: 3 of 5

**Property of Lite-On Only** 

### ABSOLUTE MAXIMUM RATING AT Ta=25°C

PARAMETER	MAXIMUM RATING	UNIT			
Power Dissipation Per Segment	75	mW			
Peak Forward Current Per Segment (1/10 Duty Cycle, 0.1ms Pulse Width)	100	mA			
Continuous Forward Current Per Segment	25	MA			
Derating Linear From 25°C Per Segment	0.33	MA/°C			
Reverse Voltage Per Segment	5	V			
Operating Temperature Range	-35°C to +85°C				
Storage Temperature Range	-35°C to +85°C				
Solder Temperature: max 260°C for max 3sec at 1.6mm below seating plane.					

## ELECTRICAL / OPTICAL CHARACTERISTICS AT Ta=25°C

PARAMETER	SYMBOL	MIN.	TYP.	MAX.	UNIT	TEST CONDITION
Average Luminous Intensity	Iv	800	2200		μcd	I <sub>F</sub> =10mA
Peak Emission Wavelength	λр		630		nm	I <sub>F</sub> =20mA
Spectral Line Half-Width	Δλ		40		nm	I <sub>F</sub> =20mA
Dominant Wavelength	λd		621		nm	I <sub>F</sub> =20mA
Forward Voltage Per Segment	VF		2	2.6	V	I <sub>F</sub> =20mA
Reverse Current Per Segment	Ir			100	μΑ	V <sub>R</sub> =5V
Luminous Intensity Matching Ratio	Iv-m			2:1		I <sub>F</sub> =10mA

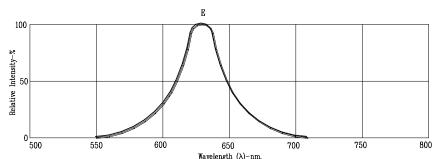
Note: Luminous intensity is measured with a light sensor and filter combination that approximates the CIE (Commision Internationale De L'Eclairage) eye-response curve.

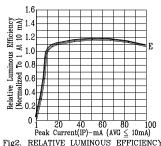
PART NO.: LTS-547AE PAGE: 4 of 5

Property of Lite-On Only

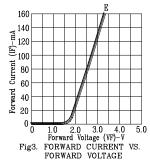
### TYPICAL ELECTRICAL / OPTICAL CHARACTERISTIC CURVES

(25°C Ambient Temperature Unless Otherwise Noted)

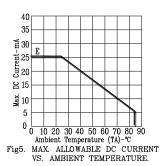


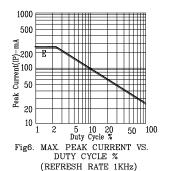


 $\begin{array}{ccccccc} 0 & 20 & 40 & 60 & 80 & 100 \\ Peak & Current(IP)-mA & (AVG \leq 10mA) \\ RELATIVE & LUMINOUS & EFFICIENCY \\ (LUMINOUS & INTENSITY PER UNIT \\ CURRENT) & VS. PEAK & CURRENT \\ (REFRESH & RATE & 1KHz) \end{array}$ 



Forward Current (IF)-mA
Fig4. RELATIVE LUMINOUS INTENSITY
VS. FORWARD CURRENT





NOTE: E=RED ORANGE

PAGE: PART NO.: LTS-547AE 5 of 5