Stacked Metallized Plastic Film Chip Capacitor

Type: **ECPU(A)**

Stacked dielectric and inner electrode with simple mold - less construction

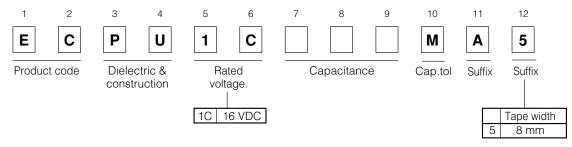
■Features

- ●Low ESR
- •Max. capacitance values 1.0 μF
- •Smallest package size in film capacitors 3225/1.0 μF
- •For reflow soldering
- •RoHS directive compliant

■Recommended Applications

- Noise suppressor
- Coupling

■Explanation of Part Numbers

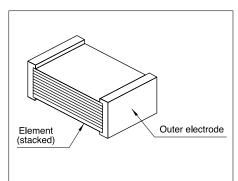


■Specifications

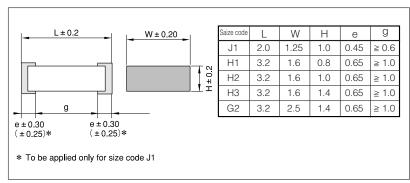
Category temp. range (Including temperature-rise on unit surface)	- 40 °C to + 85 °C
Rated voltage	16 VDC
Capacitance range	0.10 μF to 1.0 μF (E6)
Capacitance tolerance	± 20 % (M)
Dissipation factor ($tan \delta$)	tanδ≦1.5 % (20 °C, 1 kHz)
Withstand voltage	Between terminais: Rated volt (VDC)x175 % 1 s to 5 s
Insulation resistance (IR)	C≦0.33 μF : IR≧1000 MΩ (20 °C , 10 VDC , 60 s) C>0.33 μF : IR≧300 MΩ · μF (20 °C , 10 VDC , 60 s)
Soldering conditions	Reflow soldering: 240 °C max. and 30 sec max. at more than 220 °C (Temp. at cap. surface)

^{*} In case of applying voltage in alternating current (50 Hz or 60 Hz sine wave) to a capacitor with DC rated voltage, please refer to the page of "Permissible voltage (R.M.S) in alternating current corresponding to DC rated voltage".

■Construction



■Dimensions in mm (not to scale)



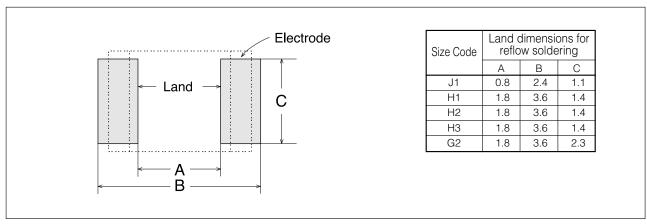
Panasonic

■ Taping Specification for Automatic Mounting Refer to the page of taping specifications.

■Rating, Dimensions & Quantity/Reel

Part No.	Сар. (µF).	Dimensions (mm)				Quantity
		L	W	Н	Size Code	Quantity
ECPU1C104MA5	0.10	2.0	1.25	1.0	J1	
ECPU1C154MA5	0.15	3.2	1.6	0.8	H1	3000
ECPU1C224MA5	0.22	3.2	1.6	0.8	H1	3000
ECPU1C334MA5	0.33	3.2	1.6	1.0	H2	
ECPU1C474MA5	0.47	3.2	1.6	1.4	НЗ	
ECPU1C684MA5	0.68	3.2	1.6	1.4	НЗ	2000
ECPU1C105MA5	1.0	3.2	2.5	1.4	G2	

■Recommened for Land Dimensions (mm)



^{*} It is not warrantable that you can mount the capacitor without trouble under all the mounting condition when "Recommender for Land dimensions" is adopted.