ATLAS[®] Digital **Amplifiers**



ATLAS® Digital Amplifiers are compact single-axis amplifiers that provide high performance torque control for DC Brush, Brushless DC, and step motors. They are packaged in a compact, solderable module and are ideal for use in positioning motion control, velocity control, and precision force control applications.

High Performance in an Ultra Compact Package

ATLAS Digital Amplifiers are used for direct control of motor torque, or in conjunction with higher level motion controllers. Their very compact size and high power output make them ideally suited for applications such as medical equipment, laboratory automation, scientific instruments, general purpose motion control, force feedback, and actuator controls. ATLAS Amplifiers are provided in vertical and horizontal mounting configurations, with three power levels, and two package sizes.

Advanced Amplifier Technology

ATLAS Digital Amplifiers utilize PMD's proprietary digital current control and switching technology for exceptional efficiency and quiet motor operation. Control features include user-programmable gain parameters, performance trace, field oriented control, and I2t current management. Atlas amplifiers are internally powered from a single motor supply voltage, and provide automatic protection from overcurrent, undervoltage, overvoltage, overtemperature, and short circuit faults.

Easy to Use

The ATLAS family has been designed to work seamlessly with PMD's Magellan motion control ICs. Alternatively, they can be used with dedicated FPGAs, digital signal processors, or general purpose microprocessors. Communication is via SPI (Serial Peripheral Interface) using a simple, packet-oriented protocol. For step motors, in addition to the SPI format a pulse and direction input mode is provided.

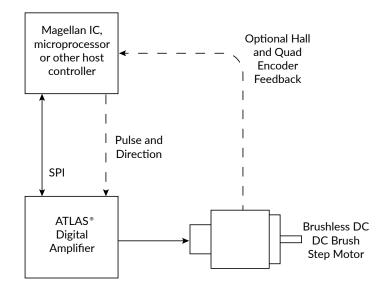


FEATURES

- Ultra efficient all digital solderable power amplifier
- Controls Brushless DC, step, and DC Brush motors
- Available in 75 W, 250 W, and 500 W power levels
- Operating supply voltage range of 12 V to 56 V
- Field oriented control
- Overcurrent, overvoltage, and undervoltage protection
- Single supply operation from motor bus voltage
- Fully digital current control
- 12t current foldback limiting
- On-board performance trace and motor parameter storage in NVRAM
- Multi-motor version allows motor type to be programmed by user
- SPI (Serial Peripheral Interface) eliminates analog +/- 10 V torque signals

- Pulse and direction input for step motor operation
- Internal temperature monitor
- Two different package sizes available
- Enable input and Fault output safety interlocks
- Works with Magellan® ICs, FPGAs or microprocessorbased controllers
- Comes in horizontal and vertical mount configurations
- Digital SPI torque command with checksum
- Industry leading efficiency and power density
- Full RoHS compliant and CE marked
- Up to 14A continuous, 25A peak motor output
- User programmable current loop gain values

CONFIGURATION

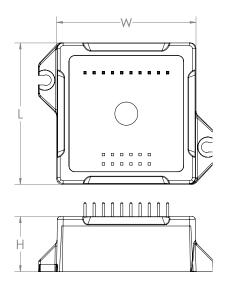


Technical Overview

~Enable FaultOut AtRest Bus Voltage H<u>V</u> DC Bus NVRAM Bus Voltage Trace RAM **Bus Monitoring** Logic Supply +3.3V lΑ ATLAS* Ì_B Control Processor Motor ~SPICS Outputs SPICIk D Stage SPISI Communication Commutation Digital SPISO | Bus and Microstep Current В В Control Loop Current Sense Pulse and **Direction Counter** Pulse Direction

MECHANICAL DIMENSIONS

Horizontal Configuration



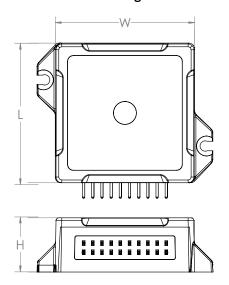
ATLAS FAMILY SPECIFICATIONS

Parameter	Value			
Supported Motor Types	Brushless DC, step motor, DC Brush, and multi-motor			
PWM frequency	20, 40, 80, 120 kHz			
Current Loop rate	20 kHz			
Microstepping resolution	256 microsteps per full step			
User Programmability:	Non-volatile RAM user configuration storage			
Trace Memory:	2 KB			
I/0s:	FaultOut, Enable			
Safety:	Short Circuit, OverCurrent, I2t Current Foldback, SPI Watchdog, Overvoltage, Undervoltage			
Operating Temperature:	0° - 40° C			
Compliance:	RoHs, CE LVD:EN60204-1, EMC-D: EN61000-6-1, EN61000-6-3, EN55011			
UL:	Designed to UL508C, UL840, and EN60204-1			

ATLAS MODELS SPECIFICATIONS

Model	Voltage Input	Peak Current	Continuous Current	Package	
Low Power, brushless DC	12-48V	3.8 Amps	1.5 Arms	Ultra Compact	
Low Power, step motor	12-48V	3.8 Amps	1.5 Arms	Ultra Compact	
Low Power, DC brush	12-48V	3.8 Amps	1.5 ADC	Ultra Compact	
Medium Power, brushless DC	12-48V	12.5 Amps	5.0 Arms	Ultra Compact	
Medium Power, step motor	12-48V	12.5 Amps	4.5 Arms	Ultra Compact	
Medium Power, DC brush	12-48V	12.5 Amps	7.0 ADC	Ultra Compact	
High Power, brushless DC	12-56V	25.0 Amps	10.0 Arms	Compact	
High Power, step motor	12-56V	25.0 Amps	9.0 Arms	Compact	
High Power, DC brush	12-56V	25.0 Amps	14.0 ADC	Compact	

Vertical Configuration



Model	Length	Width	Height	
	(L)	(W)	(H)	
Ultra Compact	1.054 (in)	1.051 (in)	0.526 (in)	
Vertical	26.8 (mm)	26.7 (mm)	13.4 (mm)	
Ultra Compact	1.054 (in)	1.051 (in)	0.526 (in)	
Horizontal	26.8 (mm)	26.7 (mm)	13.4 (mm)	
Compact	1.520 (in)	1.517 (in)	0.600 (in)	
Vertical	38.6 (mm)	38.5 (mm)	15.2 (mm)	
Compact	1.520 (in)	1.517 (in)	0.600 (in)	
Horizontal	38.6 (mm)	38.5 (mm)	15.2 (mm)	

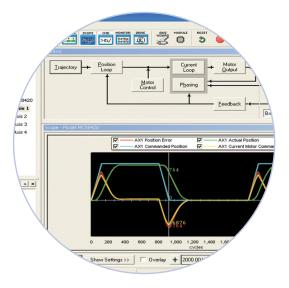
Development Tools



INCLUDES

- 1 or 4 axis configuration supports all Atlas unit types
- Pro-Motion software
- Includes rugged L-bracket hardware
- Complete manual set
- Complete cable and prototyping connector set





2

TUNE & CONFIGURE

Pro-Motion® GUI

Pro-Motion is a sophisticated, easy-to-use Windows-based exerciser program for use with PMD amplifiers, motion control ICs, modules, and boards.

FEATURES

- Motion oscilloscope graphically displays parameters in real-time
- Autotuning of control parameters
- Ability to save and load configuration parameters in NVRAM
- Easy motor setup with Axis wizard
- Advanced Bode frequency machine analysis
- Trace capability for analizing motor behavior

BUIL C-Ma

BUILD THE APPLICATION

C-Motion®

Atlas Developer Kits are most often used in conjuction with either the DK58420 or the DK58113 Magellan IC Developer Kits.

C-MOTION & MAGELLAN IC DEVELOPER'S KIT FEATURES

- Develop embeddable C/C++ application code
- Connects to encoder feedback signals, limit switches, and other motion peripherals
- Control and exercise your entire machine
- Communicate to the PC via PC/104, serial, CAN, or SPI communications
- Store NVRAM parameters

code for executing a profile and tracmured in this example could be used for tuning the

race buffer wrap mode to a one time trace
aceMode (hAxis1, PMDTraceOneTime);

at the processor variables that we want to capture

tTraceVariable (hAxis1, PMDTraceVariable1, PMDAxis1, etTraceVariable (hAxis1, PMDTraceVariable2, PMDAxis1, SetTraceVariable (hAxis1, PMDTraceVariable3, PMDAxis1,

// set the trace to begin when we issue the next update command
SetTraceStart(hAxis1, PMDTraceConditionNextUpdate)

// set the trace to stop when the MotionComplete event occurs

SetTraceStop(hAxis1, PMDTraceConditionEventStatus, PMDEventMotionCompleteBit, PMDTraceStateHigh); SetProfileMode(hAxis1, PMDTrapezoidalProfile);

set the profile parameters

tPosition(hAxis1, 200000); Velocity(hAxis1, 0x200000); celeration(hAxis1, 0x1000); leration(hAxis1, 0x1000);

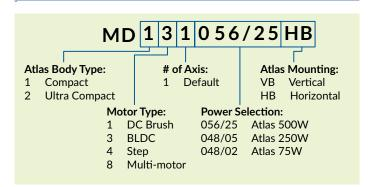
30n

PMD PRODUCT FAMILY OVERVIEW

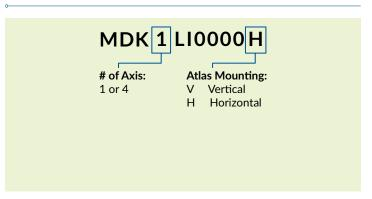
	# Axes	Motor Types	Format	Voltage	Communication	Features
JUNO® VELOCITY & TORQUE CONTROL ICS	1	Brushless DCDC BrushStep Motor	64-pin TQFP56-pin VQFN	3.3 V	RS232/485CANbusSPI	 Velocity control Current control Field oriented control
MAGELLAN® MOTION CONTROL ICS	1,2,3,4	Brushless DCDC BrushStep Motor	• 144-pin TQFP • 100-pin TQF	3.3 V	RS232/485CANbusSPIParallel	Position controlTorque/current controlField oriented controlProfile generation
ATLAS® DIGITAL AMPLIFIERS	1	Brushless DCDC BrushStep Motor	20-pin solderable module	12-56 V	SPI Pulse and direction	Torque/current controlField oriented controlMOSFET amplifier
ION®/CME N-SERIES DIGITAL DRIVES	1	Brushless DCDC BrushStep Motor	Fully enclosed PCB-mounted module	12-56 V	EthernetRS232/485CAN FDSPI	 Position control Torque/current control Field oriented control Profile generation MOSFET amplifier Downloadable user code
ION® 500 & 3000 DIGITAL DRIVES	1	Brushless DC DC Brush Step Motor	Fully enclosed cable-connected module	12-56 V 20-195 V	• Ethernet • RS232/485 • CANbus	 Position control Torque/current control Field oriented control Profile generation MOSFET amplifier Downloadable user code
PRODIGY® MOTION BOARDS	1,2,3,4	Brushless DCDC BrushStep Motor	Machine ControllerPC/104Standalone	• 5 V: PC/104 and Standalone • 12-56 V: Machine Controller	EthernetRS232/485CANbusPC/104 bus	 Position control Torque/current control Field oriented control Profile generation Downloadable user code

C-Motion® is the common motion language for all Performance Motion Devices products.

FOR ORDERING ATLAS



FOR ORDERING ATLAS DKS



To place an order email purchaseorders@pmdcorp.com. For questions email support@pmdcorp.com



About Performance Motion Devices

Performance Motion Devices (PMD) is a worldwide leader in motion control ICs, boards and amplifiers. Dedicated to providing cost-effective, high performance motion systems to OEM customers, PMD utilizes extensive in-house expertise to minimize time-to-market and maximize customer satisfaction.

ATLAS, ION, Juno, Magellan, Navigator, Pilot, Prodigy, C-Motion and Pro-Motion are trademarks of Performance Motion Devices, Inc. All other trade names, brand names and company names are the property of their respective owners. 2021 Performance Motion Devices, Inc.

Mouser Electronics

Authorized Distributor

Click to View Pricing, Inventory, Delivery & Lifecycle Information:

Performance Motion Devices:

 MD111056/25HB
 MD111056/25VB
 MD131056/25HB
 MD131056/25VB
 MD141056/25HB
 MD141056/25VB

 MD181056/25HB
 MD181056/25VB
 MD211048/02HB
 MD211048/02VB
 MD211048/05HB
 MD211048/05HB
 MD211048/05VB

 MD231048/02HB
 MD231048/02VB
 MD231048/05VB
 MD241048/02VB
 MD241048/02VB

 MD241048/05HB
 MD241048/05VB
 MD281048/02VB
 MD281048/05VB

 MDK1LI0000H
 MDK1LI0000V
 MDK4LI0000H
 MDK4LI0000V