SERIES 62NG

Encoder with a Separate Non-rotating Pushbutton Shaft

FEATURES

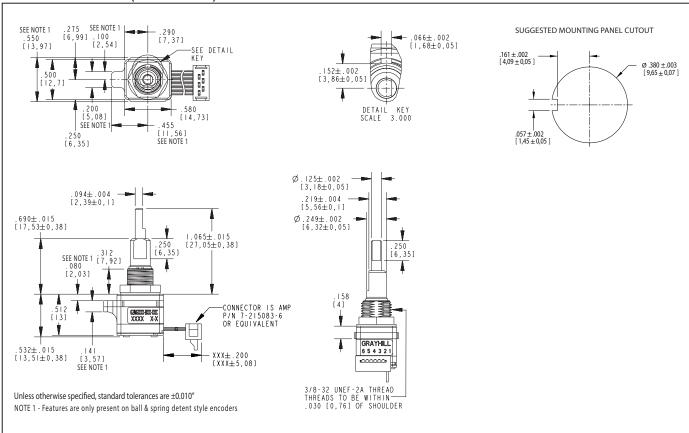
- Non-turn pushbutton to ensure pushbutton text and orientation
- Low cost version of our popular 62N series
- Patented light pipe technology
- Optically coupled for more than a million cycles
- Available for 5 Vdc & 3.3 Vdc
- · Available in 16, 20, 24, and 32 detent positions
- Choices of cable length and terminations

APPLICATIONS


- · Global positioning
- Driver information systems
- Ultrasound, patient monitor and other medical equipment
- Commercial and military cockpit controls



DIMENSIONS in inches (and millimeters)



OTHER TERMINATION OPTIONS





SPECIFICATIONS

Pushbutton Switch Ratings

Electrical Rating: at 24 Vdc max, 10 mA,

resistive

Contact Resistance: less than 10 ohms Pushbutton Life Expectancy: 1 million

actuations minimum

Contact Bounce: less than 4 mS at make and less than 10 mS at break

Actuation Force: 5 = 455 +140 g

Actuation Force: 5 = 455 ±140 g Pushbutton Travel: .019±.008 in

Encoder Ratings

Coding: 2-bit quadrature coded output
Operating Voltage: NG5: 5.0 ±.25 Vdc, NG3:

3.3 ±.125 Vdc

Supply Current: NG5: 30 mA maximum @5.0 Vdc, NG3: 30 mA maximum @3.3 Vdc Logic Output Characterisitics:

Logic High: NG5: 3.0 Vdc minimum, NG3:

2.0 Vdc minimum

Logic Low: NG5: 1.0 Vdc maximum, NG3:

1.0 Vdc maximum

Mechanical Life: 1,000,000 cycles (one cycle is a rotation through all positions

and a full return)

Max Rotational Speed: 100 RPM

Shaft Pushout / Pullout Force: 45 lbs/45 lbs minimum

Mounting Torque: 15 in-lbs maximum

Terminal Strength: 15 lbs minimum cable or header pullout force, MIL-STD-202, Method

211A, Test Condition A

Solderbility: 95% free of pin holes and voids,

MIL-STD-202, Method 208

Environmental Ratings

Operating Temperature Range: -40°C to 85°C, IEC 68-2-1, Test Aa and IEC 68-2-2, Test Aa Storage Temperature Range: -40°C to 85°C, IEC 68-2-1, Method Aa and IEC 68-2-2, Method

Mechanical Shock: Test 1: 100G, 6 mS, half sine, 12.3 ft/s; Test 2: 100G, 6 mS, sawtooth, 9.7 ft/s, MIL-STD-202, Method 213, Test Condition C and I

Relative Humidity: 90–95% at 40°C for 96 hours, MIL-STD-202, Method 103B

Mechanical Vibration: Harmonic motion with amplitude 15G within a varied 10 - 2000Hz frequency for 12 hours, MIL-STD-202, Method 204, Test Condition B

Materials and Finishes

Shafts: Zinc Bushing: Zinc

Header Pins: Tin- plated phosphor bronze

Hex Nut: Nickel plated brass

Lockwasher: Spring steel, zinc plate with clear

trivalent chromate finish

Cable: Copper stranded with topcoat in PVC

insulation (cable version only)

EMC Ratings

Radiated Immunity: Meets IEC 61000-4-3,

level 3

Conducted Immunity: Meets IEC 61000-4-6,

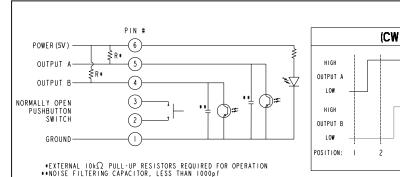
level 3

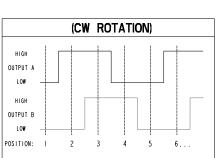
Radiated Emissions: Meets ANSI C63.4 Conducted Emissions: Meets EN 55022 Electrostatic Discharge: Meets IEC 61000-4-2 Power Frequency Magnetic Field: Meets IEC

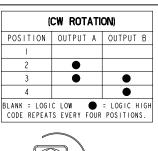
61000-4-8

INITIAL AVERAGE ROTATIONAL TORQUE (IN-OZ) 50% OF INITIAL TORQUE THROUGHOUT LIFE				
	LOW LEAF SPRING	HIGH LEAF SPRING (LH)	LOW BALL & SPRING (BL)	HIGH BALL & SPRING (BH)
16 POSITION	2.00±1.40	3.50±1.40	0.90±0.45	1.60±0.90
20 POSITION	2.00±1.40	3.50±∣.40	0.80±0.40	1.60±0.90
24 POSITION	2.00±1.40	3.50±1.40	0.70±0.40	1.60±0.90
32 POSITION	2.00±1.40	3.50±1.40	0.60±0.40	1.15±0.65

CIRCUITRY, TRUTH TABLE, AND WAVEFORM

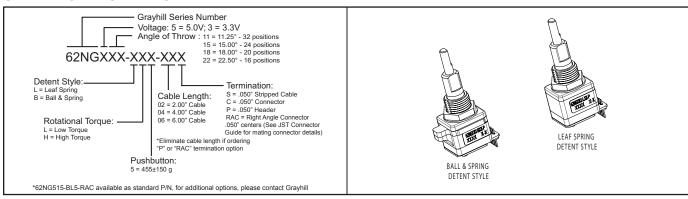








ORDERING INFORMATION



Mouser Electronics

Authorized Distributor

Click to View Pricing, Inventory, Delivery & Lifecycle Information:

Grayhill:

62NG522-LL5-06C 62NG511-LH5-06C 62NG511-LL5-06C 62NG515-BL5-RAC 62NG522-LH5-06C 62NG515-BL502C 62NG522-BH5-02C 62NG515-BL5-P 62NG515-BH5-P 62NG522-LL5-02C 62NG522-LH5-02C 62NG515-LH502C 62NG511-LL5-P 62NG518-BH5-02C 62NG511-BH5-02C 62NG515-BH5-02C 62NG511-BL5-02C 62NG518-BL5-02C 62NG511-LL5-02C 62NG511-LL5-02C 62NG511-LH5-02C 62NG518-LH5-02C 62NG515-LL5-02C 62NG515-LL5-02C 62NG515-LL5-02C 62NG518-LH5-02C