V Series **Power & Line Voltage Select Slide Switches**

Features/Benefits

- Ratings up to 10 AMPS
- Snap-in panel and PC mounting
- Actuators with screwdriver slot
- Quick connect terminals available
- RoHS compliant

Typical Applications

Appliances





Specifications

CONTACT RATING: 10 GPA @ 125 V AC 50/60 Hz T85; 5 GPA @ 250 V AC 50/60 Hz T85; 2 (0.5)A @ 250 VAC 50/60 Hz T85; 4RA @ 30 VDC T85

ELECTRICAL LIFE: 10,000 make-and-break cycles at full load. CONTACT RESISTANCE: Below 10 m Ω typ. initial

@ 2-4 V DC, 100 mA.

INSULATION RESISTANCE: $10^9 \ \Omega$ min.

DIELECTRIC STRENGTH: 1,000 Vrms min. @ sea level.

OPERATING TEMPERATURE: -30°C to +85°C.

Materials

HOUSING: 6/6 nylon (UL94V-2), black. TOP PLATE: 6/6 nylon (UL94V-2), black.

ACTUATOR: Glass filled polyester (UL94V-0), '01 and 02' styles, black (standard); '12, 13 and 14' styles, red (standard).

CONTACTS: Copper, silver plated. TERMINALS: Copper, silver plated.

CONTACT SPRING: Music wire or stainless steel.

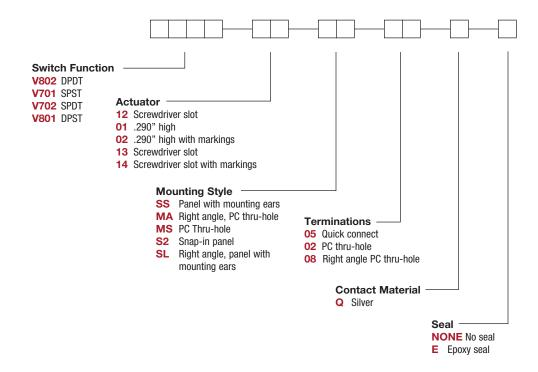
TERMINAL SEAL: Epoxy.

NOTE: Any models supplied with Q, B or G contact material are RoHS compliant.

NOTE: Specifications and materials listed above are for switches with standard options. For information on specific and custom switches, consult Customer Service Center

Build-A-Switch

To order, simply select desired option from each category and place in the appropriate box. Available options are shown and described on pages I-34 through I-36. For additional options not shown in catalog, consult Customer Service Center.





Power & Line Voltage Select Slide Switches

SWITCH FUNCTION

NO. POLES	MODEL NO.	SWITCH FUNCTION	SCHEMATIC	AVAILABLE MOUNTING STYLES
SP	V701	SPST	1A 1	ALL
	V702	SPDT	1A 1 1B	ALL

All models with all options.

AVAILABLE MODEL SWITCH MOUNTING NO. POLES NO. FUNCTION SCHEMATIC STYLES V801 DPST ALL DP 1B V802 DPDT ALL

c**AU**°us **AU**15

Contacts make on side actuator thrown.



12 SCREWDRIVER SLOT WITH MARKING

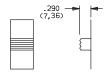
01 .290" HIGH

02 .290" HIGH WITH MARKINGS 13 SCREWDRIVER SLOT NO MARKING

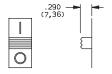
SCREWDRIVER SLOT WITH MARKINGS

230V

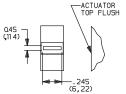
Actuator color is red with white 115V-230V markings (std.).



Actuator color is black.



markings are reversed on V702 and V802 models. Actuator color is black with white markings (std.).



Actuator color is red.



Markings are reversed on V702 and V802 models. Actuator color is red with actuator markings white markings (std.).

 \bigcirc

띪

νĮ



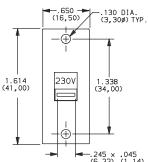
Note: Orientation of and terminals.

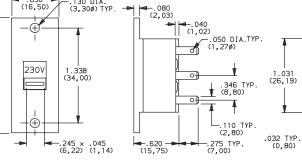
MOUNTING STYLE

SS PANEL WITH MOUNTING EARS



V80212SS05Q **DPDT**





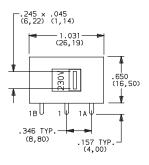
PANEL MOUNTING —.325 ↓^(8,26) .410 (10,40) 1.338 -.140 DIA. (3,56ø) TYP.

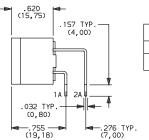
> AVAILABLE WITH: Models: All. Terminations: 02 and 05

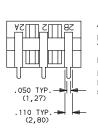
MA RIGHT ANGLE, PC THRU-HOLE



V80212MA08Q Horizontal Actuation **DPDT**







AVAILABLE WITH:

Models: All Terminations: 08 PC MOUNTING

PC mount, side actuated. For mounting information, see TERMINATIONS section, page I-36.



Dimensions are shown: Inch (mm)

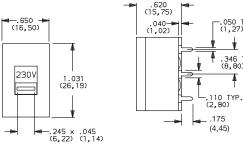


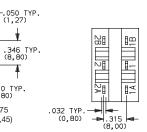
Specifications and dimensions subject to change

V Series Power & Line Voltage Select Slide Switches

MOUNTING STYLE

MS PC THRU-HOLE





AVAILABLE WITH:

All models with 02 terminations

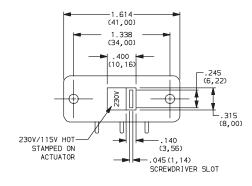
PC MOUNTING

PC mount, top actuated. For mounting information, see TERMINATIONS section, page I-36.

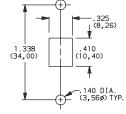


V80212MS02Q **DPDT**

SL RIGHT ANGLE PANEL WITH MOUNTING EARS





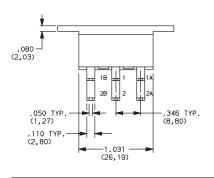


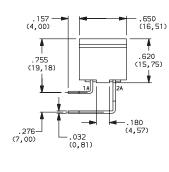
AVAILABLE WITH:

All models with 08 terminations

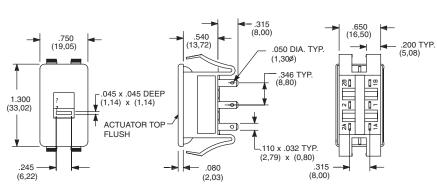


V80213SL08Q Horizontal Actuation **DPDT**

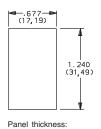




S2 SNAP-IN PANEL MOUNT



PANEL MOUNTING



.020-.200 THK. (0,50)(5,08)

AVAILABLE WITH:

All models with 02 & 05 terminations



V80212S205Q **DPDT**

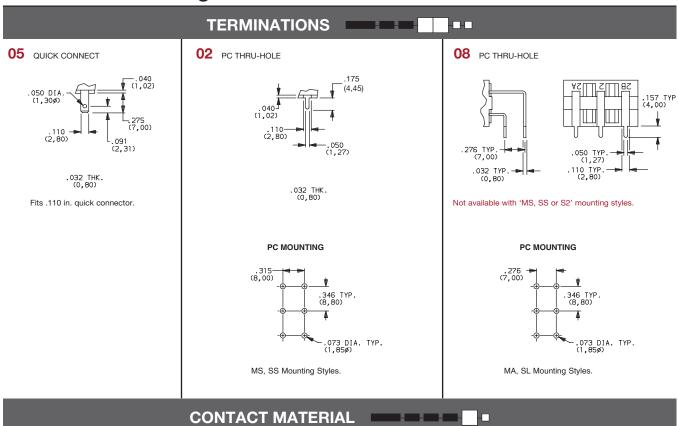






Dimensions are shown: Inches (mm) Specifications and dimensions subject to change

Power & Line Voltage Select Slide Switches



OPTIO	CONTACT MATERIAL	RATINGS		
Q	SILVER ¹	POWER	10 GPA @ 125 V AC 50/60 Hz T85; 5 GPA @ 250 V AC 50/60 Hz T85; 2 (0.5)A @ 250 VAC 50/60 Hz T85; 4RA @ 30 VDC T85	

^{*} Note: See Technical Data section of this catalog for RoHS compliant and compatible definitions and specifications.

All models c Su us 15 with all options.

NOTE: Any models supplied with Q contact material are RoHS compliant.





Dimensions are shown: Inch (mm) Specifications and dimensions subject to change



¹ CONTACTS & TERMINALS: Copper, silver plated (standard with all termination options).