RoHS Compliant Pb - Lead Free


Ltr	Revisions	Date	Appr

Electrical Specifications:

Frequency Range		8.000 to 150.000	MHz	
Mode of Oscillation Fundamental		8.000 to 64.000	MHz	
mode of Oscillation	Third Overtone	60.000 to 150.000	IVITIZ	
	Standard	±30		
		±25	DDM May	
Frequency Tolerance at 25°C	Ontional	±20	PPM Max (Note 1)	
	Optional	±15	(Note 1)	
		±10		
	Standard	±50		
		±30	1	
Frequency Stability over		±25	PPM Max	
Temperature Range	Optional	±20	(Note 1)	
		±15		
		±10*		
Oneveting Temperature Benge	Standard	-20 to +70		
Operating Temperature Range	Extended	-40 to +85	° C	
Storage Temperature Range		-55 to +125		
Aging		±3	PPM Max/Year	
Load Capacitance		7 to 32 and Series Resonance		
Shunt Capacitance		3.0	Pi	
Equivalent Series Resistance (ESR)	See ESR Table	Ohm	
Drive Level		100	uW Max	
Insulation Resistance		500 at at 100 Vdc ± 15 Vdc	M Ohm	

Frequency Range and ESR Values:

Frequency Range in MHz	ESR Ohm Max	Mode of Operation	Frequency Range in MHz	ESR Ohm Max	Mode of Operation
8.000 to 9.999	500	Fundamental	54.000 to 99.999	150	3rd Overtone
10.000 to 11.999	150	Fundamental	100.000 to 124.999	100	3rd Overtone
12.000 to 15.999	80	Fundamental	125.000 to 150.000	80	3rd Overtone
16.000 to 19.999	60	Fundamental			
20.000 to 24.999	50	Fundamental			
25.000 to 53.999	40	Fundamental			
54.000 to 64.000	30	Fundamental			

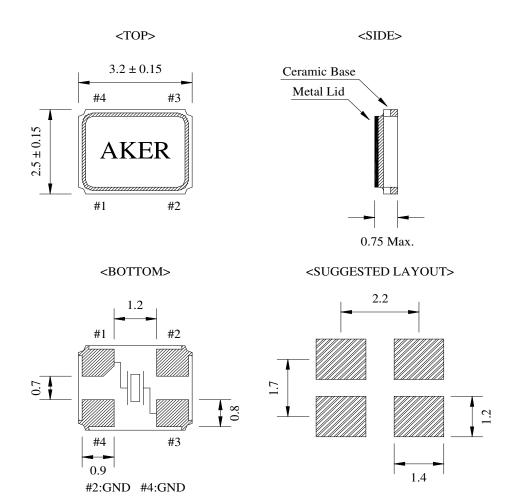


Specification Title:

Microprocessor Crystal Unit Low Profile 3.2 x 2.5 millimeter Surface Mount General Product Specification

Part Number: C3E Series

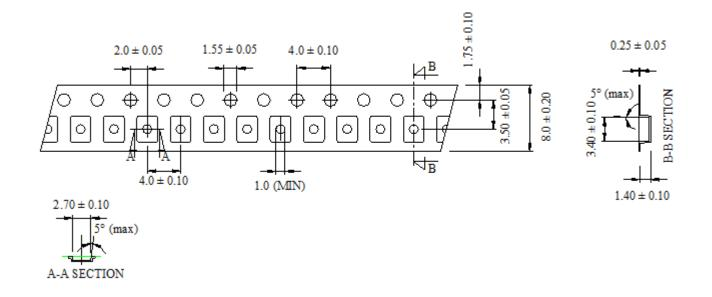
Mechanical Outline:



Package is Seam Sealed Ceramic-Metal. Dimensions are millimeters.

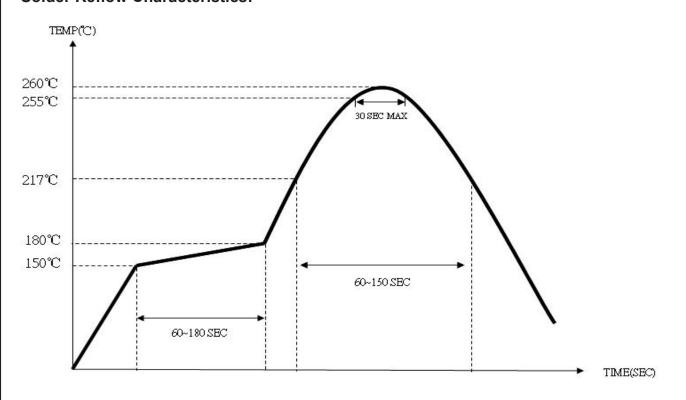
Page:	2/4	Date: Dec. 5, 2018	P/N:	C3E Series		
-------	-----	--------------------	------	------------	--	--

Carrier Tape Dimensions:



Dimensions are millimeters.

Solder Reflow Characteristics:



Ра	age:	3/4	Date:	Dec. 5, 2018	P/N:	C3E Series	

How to build a Part Number:

Series		С	Parameter
Package		3E	3.2 x 2.5 mm
		-	
Frequency		8.000 to 150.000	MHz
		-	
		7	7 pF
		10	10 pF
		12	12 pF
Load C	apacitance	16	16 pF
Load Ca	apacitance	18	18 pF
		20	20 pF
		32	32 pF
		S	Series
		-	
	Standard	30	±30 PPM
Frequency Tolerance		25	±25 PPM
(Note 1)		20	±20 PPM
(Note 1)		15	± 15 PPM
		10	±10 PPM
	Standard	50	±50 PPM
		30	±30 PPM
Frequency Stability		25	±25 PPM
(Note 1)	Option	20	±20 PPM
		15	±15 PPM
		10	±10 PPM*
		-	
Mode of	Oscillation	See Notes	Fundamental
widde of	Oscillation	3	Third Overtone
		-	
Temperature Range	Standard	See Notes	-20 to +70 °C
remperature ivalige	Extended	Х	-40 to +85 °C
		-	
		М	250pcs Reel
	Packaging	R	1000pcs Reel
		R3	3000pcs Reel

Part Number Example:

C3E-24.000-18-3050-X-R

C3E- 2.5 x 3.2 mm SMD Seam Seal Crystal Unit

24.000 MHz Nominal Frequency

18 pF Load Capacitance

3050: ±30 PPM Frequency Tolerance and ±50 PPM Frequency Stability

Fundamental Mode

X: -40 to +85° C Temperature Range

R: Tape and Reel Packaging - 1000pcs Reel

Notes:

- 1- Frequency Tolerance and Stability options are limited due to physical size.
 - * ±10 PPM Temperature Stability is only available from -20 to +85° C.
- 2- Standard Temperature Range does not need to be included in part number description.
- 3 Fundamental mode does not need to be included in part number description
- 4- Quantities less than 250pcs are shipped in tape only.
- 5- Specification subject to change without notice.

Page:	4/4	Date: Dec. 5, 2018	P/N:	C3E Series	