

Keylock Rotary Switches

SERIES 71 J and L Multi-Deck, Standard & Anti-Static

LOCK FEATURES

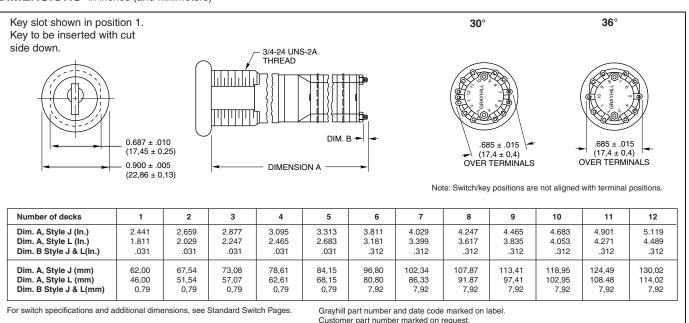
- Economical
- Standard or Anti-Static Style
- 5-Plates, 1-Sided Key

SWITCH FEATURES

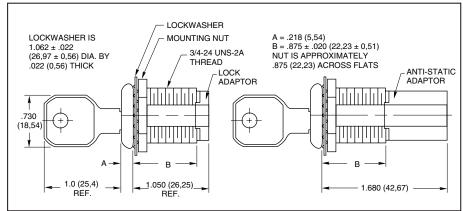
- Economical
- 36° or 30° Throws
- Up to 16 Poles Per Switch
- 250 mA for 15,000 Cycles



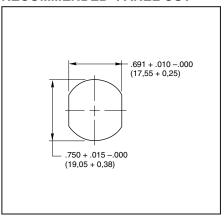
DIMENSIONS in inches (and millimeters)



LOCK DETAIL



RECOMMENDED PANEL CUT



Keylock Rotary Switches



CHOICES

Style	Description	Angle of Throw	No. Of Decks	Poles/ Deck	Positions Per Pole	Shorting or Non-Shrtg.
Series 71 Switches						
L	Standard, Solder Lugs Anti-static, Solder Lugs	30°	01 to 12 01 to 08 01 to 05 01 to 04 01 to 03 01 or 02	1 2 3 4 5 6	02 to 12* 02 to 06 02 to 03 02 to 03 02 02	N or S N or S N or S N or S N or S N or S
		36°	01 to 12 01 to 08	1 2	02 to 10* 02 to 05	N or S N or S

^{*}For single pole switches with maximum positions, specify continuous rotation or fixed stop when ordering.

LOCK SPECIFICATIONS

Mounting: By bushing, nut and lockwasher **Static Voltages:** Anti-static style withstands

15,000 Vdc

Keying: All locks have identical keys unless

specially ordered otherwise

Key Removal

30° Throw: Position 1 and 180°

Special key removal: Every 90°
36° Throw: All positions
Special key removal: Position 1 only

Orientation of Keylock Switch: Bushing flats are on both sides of the mounting thread with the key upright in the first position with cut side

down.

LOCK MATERIALS & FINISHES

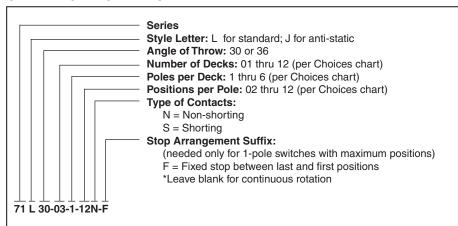
Keys: Brass; 2 supplied **Lock Bezel:** Stainless steel

Lock Barrel & Plug: Zinc treated with

hromate

Lock Adaptor/Extension: Thermoplastic

ORDERING INFORMATION



STANDARD SWITCH PAGES

For additional switch dimensions, ratings, circuitry, and specifications, see Series 71 datasheet.

Available from your local Grayhill Distributor. For prices and discounts,

For prices and discounts, contact a local Sales Office,

an authorized local Distributor or Grayhill.