IEC Appliance Inlet with protection degree IP67 / IP69K, Screw-on Mounting front side, Solder or Quickconnect Terminal

with Cover (separate accessories)





See below:

Weblinks

Microsite, Video

Approvals and Compliances



Set consisting of appliance inlet and connector

pdf data sheet, html datasheet, General Product Information, Approvals,

Distributor-Stock-Check, Accessories, Detailed request for product,

4761 Connector black



Description

- Panel mount : Screw-on mounting front side
- Appliance Inlet, Pin temperature 120 °C, Protection class I
- Solder / Quick Connect
- Complete set consisting of appliance inlet and outlet
- Mating connector type: 4762

Unique Selling Proposition

- Waterproofed Appliance Inlet IP67 / IP69K
- Suitable for equipments in harsh environment
- Specific shape to ensure IP protection
- Version in Black and White

Technical Data

A / 250VAC; 50Hz A / 250VAC; 60Hz 5kVAC between L-N 5kVAC between L/N-PE in/50Hz)	Appliance inlet/-outlet	S16 acc. to IEC 60320-1, UL 60320-1, CSA C22.2 no. 60320-1 (For hot conditions) pin-temperature 120 °C, 10A, Protection Class I Shape of connector S16 is SCHURTER
5kVAC between L-N 5kVAC between L/N-PE		(For hot conditions) pin-temperature 120 °C, 10A, Protection Class I
5kVAC between L/N-PE		°C, 10A, Protection Class I
		Shape of connector S16 is SCULIDTED
		Shape of connector 510 is SCHURTER
°C to 120°C		specific
t side IP67 acc. to IEC 60529 /		
9K acc. to ISO 20653		
able for appliances with protection		
s I acc. to IEC 61140		
der / Quick Connect		
ew: max 6mm		
unting screw torque max 3Nm		
rmoplastic, black / white, UL 94V-0		
	t side IP67 acc. to IEC 60529 / OK acc. to ISO 20653 able for appliances with protection s I acc. to IEC 61140 der / Quick Connect ow: max 6 mm unting screw torque max 3 Nm	t side IP67 acc. to IEC 60529 / 3K acc. to ISO 20653 able for appliances with protection s I acc. to IEC 61140 der / Quick Connect aw: max 6 mm inting screw torque max 3 Nm

Approvals and Compliances

Detailed information on product approvals, code requirements, usage instructions and detailed test conditions can be looked up in Details about Approvals

SCHURTER products are designed for use in industrial environments. They have approvals from independent testing bodies according to national and international standards. Products with specific characteristics and requirements such as required in the automotive sector according to IATF 16949, medical technology according to ISO 13485 or in the aerospace industry can be offered exclusively with customer-specific, individual agreements by SCHURTER.

Approvals

The approval mark is used by the testing authorities to certify compliance with the safety requirements placed on electronic products. Approval Reference Type: 4761

Approval Logo	Certificates	Certification Body	Description
10	VDE Approvals	VDE	Certificate Number: 40044311
c FLL us	UL Approvals	UL	UL File Number: E96454

Product standards

Product standards that are referenced Organization Design Standard Description IEC Designed according to IEC 60320-1 Appliance couplers for household and similar general purposes Image: Designed according to UL 60320-1 Standard for Attachment Plugs and Receptacles

(h)	Designed according to	UL 60320-1	Standard for Attachment Plugs and Receptacles
Group	Designed according to	CSA C22.2 no. 60320-1	General Use Receptacles, Attachment Plugs, and Similar Wiring Devices

Application standards

Application standards where the product can be used

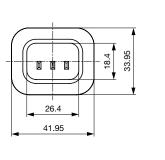
Organization	Design	Standard	Description
IEC.	Designed for applications acc.	IEC/UL 62368-1	Audio/video, information and communication technology equipment - Part 1: Safety requirements

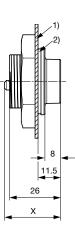
Compliances

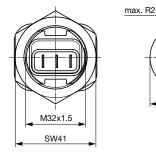
The product complies with following Guide Lines

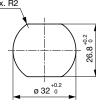
- I	J		
Identification	Details	Initiator	Description
CE	CE declaration of conformity	SCHURTER AG	The CE marking declares that the product complies with the applicable requirements laid down in the harmonisation of Community legislation on its affixing in accordance with EU Regulation 765/2008.
UK CA	UKCA declaration of conformity	SCHURTER AG	The UKCA marking declares that the product complies with the applicable requirements laid down in the British Amendment of Regulation (EC) 765/2008.
COMPLIANT	RoHS	SCHURTER AG	Directive RoHS 2011/65/EU, Amendment (EU) 2015/863
©	China RoHS	SCHURTER AG	The law SJ / T 11363-2006 (China RoHS) has been in force since 1 March 2007. It is similar to the EU directive RoHS.
Halogen Free 🖽	Halogen Free	SCHURTER AG	SCHURTER strives to offer our customers halogen free products.
REACH	REACH	SCHURTER AG	On 1 June 2007, Regulation (EC) No 1907/2006 on the Registration, Evaluation, Authorization and Restriction of Chemicals 1 (abbreviated as "REACH") entered into force.

Dimensions [mm]









X: Quick-connect terminals 4.8x0.8 mm: 28.5 mm

X: Quick-connect terminals 6.3x0.8 mm: 31.0 mm

X: Solder terminals: 25.5 mm

1) Panel

2) Gasket or protection cover

All Variants

Appliance Inlet	Connector	Kit	Color	Terminals Inlet	Order Number
•		-	black	Quick connect terminals 4.8 x 0.8 mm	4312.0000
•		-	black	Quick connect terminals 6.3 x 0.8 mm	4312.0001
•		-	black	Solder terminals	4312.0002
•	•	1)	black	Quick connect terminals 4.8 x 0.8 mm	4312.0004
•	•	1)	black	Quick connect terminals 6.3 x 0.8 mm	4312.0005
•	•	1)	black	Solder terminals	4312.0006
•		-	white	Quick connect terminals 4.8 x 0.8 mm	4312.0007
•		-	white	Quick connect terminals 6.3 x 0.8 mm	4312.0008
•		-	white	Solder terminals	4312.0009
•	٠	1)	white	Quick connect terminals 4.8 x 0.8 mm	4312.0011
•	•	1)	white	Quick connect terminals 6.3 x 0.8 mm	4312.0012
•	•	1)	white	Solder terminals	4312.0013

1) complete set consisting of appliance inlet and outlet

Most Popular.

Availability for all products can be searched real-time:https://www.schurter.com/en/Stock-Check/Stock-Check-SCHURTER

Packaging unit 10 Pcs

Accessories

Description



Protection cover Protection cover for waterproof appliance coupler 4761 / 4762

Mating Outlets/Connectors shuttered

Category / Description



Connector Overview complete

4762 Mounting: Power Cord, 3 x 1 $\,mm^2$ / 3 x 18 AWG, Cable, Connector: S15

4762