





ISM / LoRa FPC Antenna

SZK-C-0M02

ISM / LoRa: 902 – 928 MHz



Name: CYGNI a

Part Number: SZK-C-0M02

Description: 915MHz ISM/LoRa FPC with cable and connector IPEX MHFI (U.FL)

- Flexible PCB Antenna using 3M 868 adhesive
- Dimensions: 70 x 15 x 0.2 (mm)
- Cable: 100mm length, 1.13mm diameter
- RoHS & Reach Compliant





ISM / LoRa FPC Antenna

SZK-C-0M02

ISM / LoRa: 902 – 928 MHz


Description

A Flexible antenna for ISM/LoRa applications. For use internal to a device which requires an integrated antenna solution. High performance with a small form factor for simple integration.

- For ISM/LoRa/ SigFox/Weightless P Applications 902-928MHz
- Clean resonance with no unwanted out of band response.
- Simple integration, plug and operate the device without designing onboard antenna.
- Can be tuned for various environments and plastic thickness with additional Pi network, free tuning service available.
- Alternate cable lengths available upon request, contact sales@synzen.com.tw

Applications

Industrial/Scientific/Medical Smart Grid M2M Industrial Healthcare Smart Meters







General Specifications

Mechanical Specifications

Part Number	SZK-C-0M02
Name	CYGNI a
Dimensions	70 x 15 x 0.2 (mm)
Weight	<1g
Antenna Type	FPC + Cable
Cable Length	100mm, Black
Cable Type	Mini Coax ø 1.13mm
Connector	MHFI (U.FL Compatible)
Adhesive backing	3M 468

RF Specifications

Frequency Range	902 – 915MHz
Average Efficiency	>60%
Peak Gain	1.2dBi
S11 (max)	<-11.0dB
VSWR (max)	1.9:1
Impedance	50 Ω
Polarization	Linear
Max Input Power	5W

Note: All performance stated is measured 2.0mm ABS plastic, RF chokes used to prevent cable radiation.

Environmental Specifications

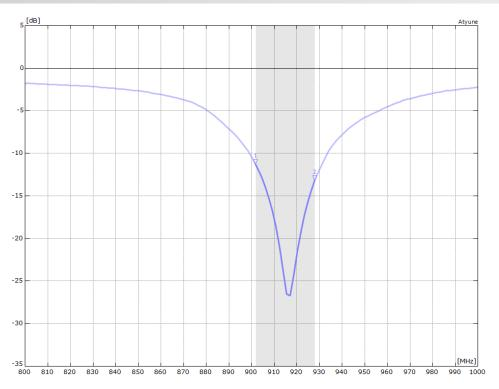
Operational Temperature	-40 to +85 (°C)
Storage Temperature	-10 to +40 (°C)
Relative Humidity	≤75%



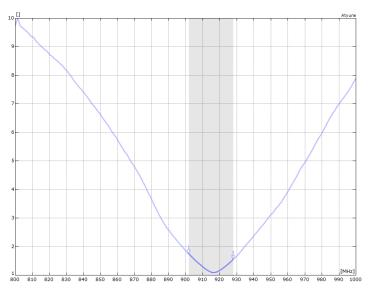


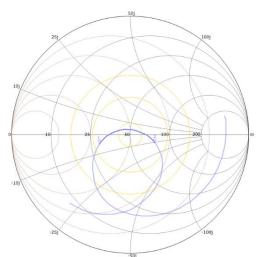
RF Characteristics

S11 Parameter



VSWR / SMITH CHART





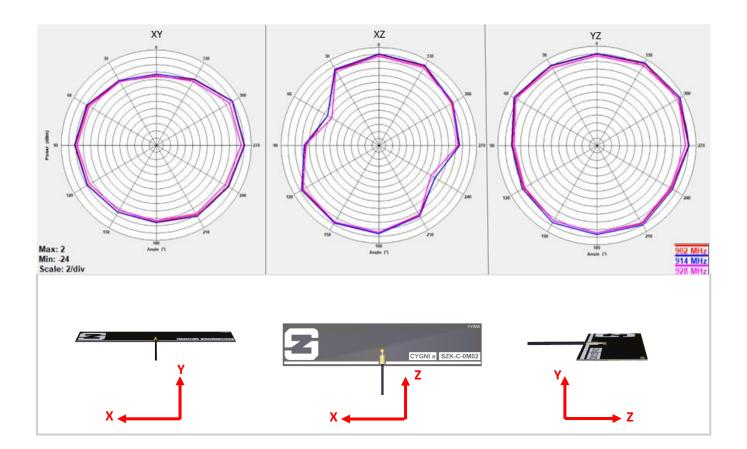




Radiated Performance

2D Polar Plot

The data shown was measured on 2.0mm ABS plastic, RF chokes used to prevent cable radiation.



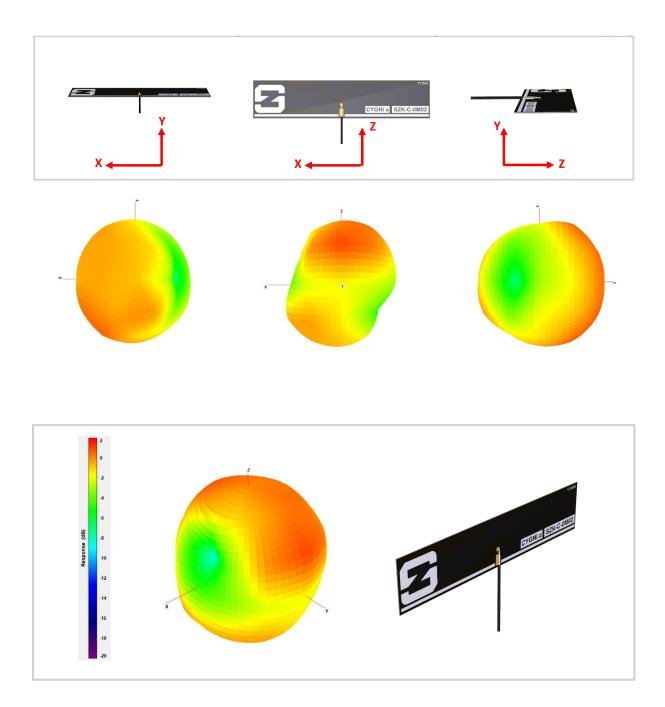




Radiated Performance

3D Radiation Pattern

The data shown was measured on measured on 2.0mm ABS plastic, RF chokes used to prevent cable radiation. The frequency point shown here is 915MHz.

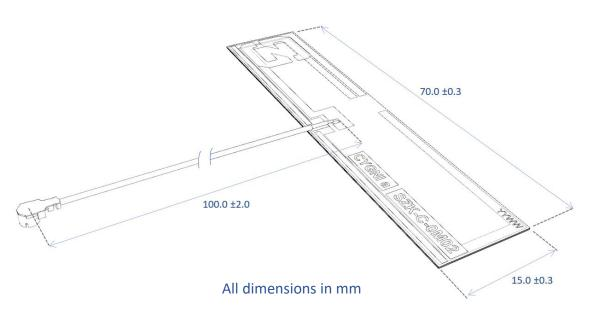




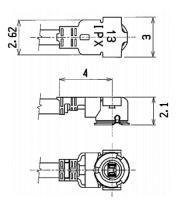


Mechanical

Antenna Mechanical Drawing



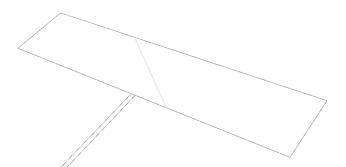
The plug connector on the antenna is an IPEX MHFI.





Adhesive Backing

The antenna comes with 3M 468 adhesive baking upon a PI Kapton substrate. An easy peel cut is on the back side for easy cover removal.







Packaging

Bag and Packaging Information







Environmental

Material Regulation


The antenna has been tested to conform to RoHS requirements. A certificate of conformance is available upon request.







Synzen Precision Technology Ltd



Synzen Precision Technology Ltd makes no warranties based on the accuracy or completeness of the contents of this document and reserves the right to make changes to specifications and product descriptions at any time without notice. Synzen reserves all rights to this document and the information contained herein. Reproduction use or disclosure to third parties without express permission is strictly prohibited.



Synzen, 4F, No.58, Zhouzi St, Neihu Dist., Taipei City, Taipei, 11493.

Contact: Sales@synzen.com.tw