

3.2. 900 MHz Radio Modem

0	
	Features
	Half-duplex up to 115200 bps
	Internal Self-Tuner
	ISM Band 900 MHz
	Typical wireless transmission range is 1000 meters (LOS)
	UI Configuration via external switch
SST-900B 900 MHz Wireless Modem	
	FCX

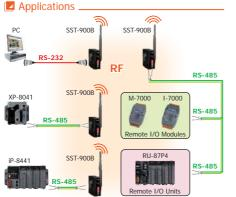
Introduction .

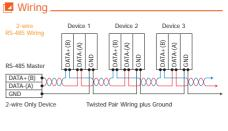
The SST-900B is a radio frequency modem with an RS-232/RS-485 interface port and is designed for data acquisition and control applications between a host and remote sensors. It is also useful for those applications where the installation of cable wire is inconvenient. The SST-900B module is a wireless module that works in a frequency range of 902-928 MHz, and includes adjustable 16 RF channels and each channel can be allocated one of sixteen group IDs. The SST-900B can be used not only in peer-to-peer mode but also in a multi-point structure.

Z Specifications _

Models		SST-900B
Wireless		
Operating Frequency Range		915 MHz (902 MHz ~ 928 MHz)
Channel Spacing		1.5 MHz
Transmit Power		3 dBm
Number of Channel		16
Transmission Range		Typical 700 m, Max. 1 Km
Data Bit Error Rate		@ -100 dBm
Antenna		
Туре		3 dBi Omni-directional, bendable
Connector		Reverse Polarity SMA (RP-SMA) Plug (Male)
Serial Link		
Interface	RS-232	TxD, RxD, GND
	RS-485	D+, D-; internal self-tuner ASIC; Non-isolated
Max. Data Transfer Rate (Half-duplex Mode)		115200 bps
Data Format		N, 8, 1 or E, 8, 1
Power		
Operating Voltage		+10 Vbc ~ +30 Vbc
Mechanical		
Dimensions (W x H x D)		84 mm x 107 mm x 33 mm
Environment		
Operating Temperature		-25 °C ~ +70 °C
Storage Temperature		-40 °C ~ +80 °C
Humidity		0% ~ 90% RH, Non-condensing

900 MHz Radio Modem





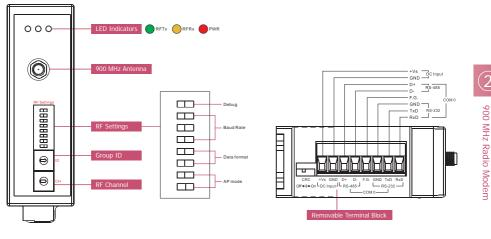
3-wire RS-232 Wiring RS-232 Master

RS-232 Device

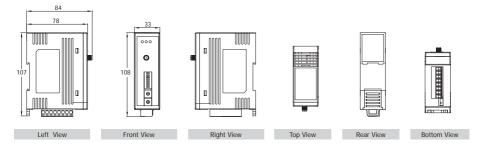
3

DSSS RF Products

Pin Assignments _



Dimensions (Units: mm) _



Ordering Information .

SST-900B

900 MHz Wireless Modem

SST-900B