⊗TDK





MMIC series

FEATURES

- Surface Mounted Technology (SMT)
- Reflow soldering up to 260 °C
- O RoHS compatible, Ni/Au-plated terminals suited for lead free soldering
- High long-term temperature stability

APPLICATION

Microphone designed for mobile phones, headsets, PDAs, notebooks and cameras
 Application guides: <u>Smart phones/tablets</u>

PART NUMBER CONSTRUCTION

DMMIC271609T4064C0300, MMIC332509T4081C0900

MMIC		271609		T4064		C0300	
Series	name	L×W×H dimensions (mm)		Туре	name	-	e quantity eces)
		271609	2.7×1.6×0.89			C0300	3,000
		332509	3.35×2.5×0.98			C0900	9,000

□MMICT4076-00-908, MMICT4078-00-908

MMIC	T4076	-00	-90	8
Series name	Type name	Version	Number of reels	Width of reel tape
oches hame	rype name	Version		Width of feel tape
	T4076		90 9,000	8 8mm

PRODUCT LINEUP

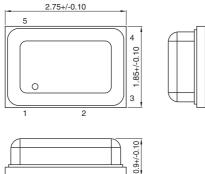
Part No.		L×W×H dimensions (mm)Nom.	Sensitivity/ (dBV/Pa)	S/N ratio (Nom.)/dB(A)	Sound pressure level/dB	Product type	Port location	Operating temperature range/°C	Individual weight/g
MMIC271609 T4064C0300	 100 	2.7×1.6×0.89	–38±3 at 1kHz	61.5	110 at THD 1% Max., 1kHz	Analog output (unbalanced)	Bottom	-40 to 85	0.016
MMIC332509 T4081C0900		3.35×2.5×0.95	–38±1 at 1kHz	66	136 at THD 10% Typ., 1kHz	Analog output (equilibrium)	Bottom	-40 to 85	0.019
<u>MMICT4076-</u> 00-908	 Image: A state Image: A state<td>2.75×1.85×0.9</td><td>–38+/-1 at 1kHz</td><td>63</td><td>127 at THD 10% Max., 1kHz</td><td>Analog output (unbalanced)</td><td>Bottom</td><td>0 to 85</td><td>0.02</td>	2.75×1.85×0.9	–38+/-1 at 1kHz	63	127 at THD 10% Max., 1kHz	Analog output (unbalanced)	Bottom	0 to 85	0.02
<u>MMICT4078-</u> 00-908		3.35×2.5×0.98	–38±1 at 1kHz	66	135 at THD 10% Max, 1kHz	Analog output (equilibrium)	Bottom	-40 to +85	0.019


A Please be sure to request delivery specifications that provide further details on the features and specifications of the products for proper and safe use. (1/7) Please note that the contents may change without any prior notice due to reasons such as upgrading.

⊗TDK MMIC271609T4064C0300 (Analog output (unbalanced))

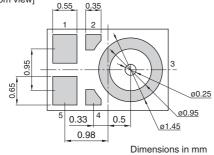
SHAPE & DIMENSIONS







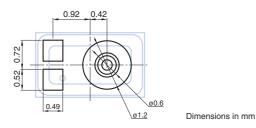
[Bottom view]



Terminal functions				
1	OUT	Output		
2	KOA	keep out area, no structure on PCB recommended		
3	GND	Ground		

3	GND	Ground
4	KOA	keep out area, no structure on PCB recommended
5	VDD	Supply Voltage

RECOMMENDED LAND PATTERN



PORT LOCATION: Bottom

ELECTRICAL CHARACTERISTICS

Sensitivity	–38dBV/Pa ±3dBV/Pa at 1kHz
Signal to noise ratio (SNR) (Typ.)	61.5 dB(A)
Total harmonic distortion (THD) (Max.)	1% at 110 dB SPL, 1kHz
Power supply rejection ratio (PSPR) (Typ.)	75dB at 1kHz sine wave, 100mVp-p
Current consumption (Icc) (Typ.)	90µA
Output impedance (Max.)	400Ω

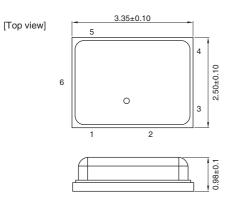
OTHERS

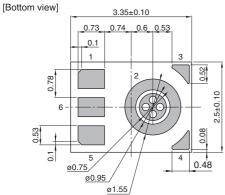
Operating temperature range	–40 to 85°C
Packaging style	Emboss taping (180mm reel, tape width 8mm)
Package quantity	3000pcs
Product weight	0.016g

A Please be sure to request delivery specifications that provide further details on the features and specifications of the products for proper and safe use. Please note that the contents may change without any prior notice due to reasons such as upgrading. (2/7)20201115

MMIC332509T4081C0900 (Analog output (equilibrium))

SHAPE & DIMENSIONS



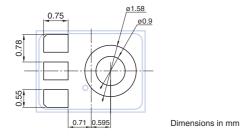


Terminal functions

1	OUTP	(balanced output +)
2	GND	(ground)
3	KOA	(keep out area, no structureon PCB recommended)
4	KOA	(keep out area, no structureon PCB recommended)
5	Vdd	(power)
6	OUTN	(balanced output .)

Dimensions in mm

RECOMMENDED LAND PATTERN



PORT LOCATION: Bottom


ELECTRICAL CHARACTERISTICS

Sensitivity	–38dBV/Pa ±1dBV/Pa at 1kHz
Signal to noise ratio (SNR) (Typ.)	66dB(A)
Total harmonic distortion (THD) (Typ.)	10% at 136 dB SPL,1kHz
Power supply rejection ratio (PSPR) (Typ.)	70 dB at 1kHz sine wave, 200mVp-p
Current consumption (Icc) (Typ.)	135µA
Output impedance (OUTP to OUTN) (Typ.)	450Ω
Output impedance (OUTP as coupled to GND) (Typ.)	225Ω
Output impedance (OUTN as coupled to GND) (Typ.)	225Ω

OTHERS

Operating temperature range	–40 to 85°C
Packaging style	Emboss taping (330mm reel, tape width 8mm)
Package quantity	9,000pcs
Product weight	0.019g

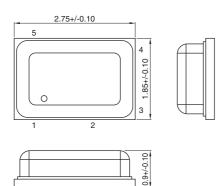
Please be sure to request delivery specifications that provide further details on the features and specifications of the products for proper and safe use.
(3/7)
Please note that the contents may change without any prior notice due to reasons such as upgrading.
20201115




MMICT4076-00-908 (Analog output (equilibrium))

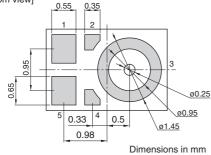
SHAPE & DIMENSIONS







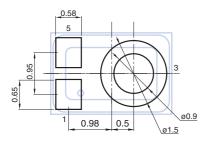
[Bottom view]



Т	erminal	functions
1		Outou

1	OUT	Output
2	KOA	keep out area, no structure on PCB recommended
3	GND	Ground
4	KOA	keep out area, no structure on PCB recommended
5	VDD	Supply Voltage

RECOMMENDED LAND PATTERN



Dimensions in mm

PORT LOCATION: Bottom

ELECTRICAL CHARACTERISTICS

Sensitivity	-38dBV/Pa +/-1dBV/Pa, at 1kHz
SN	63dB(A)
ТНD (Тур.)	10% at 127dB SPL, 1kHz
PSRR (Typ.)	75dB at 1kHz, 200mVp-p
Current consumption (Typ.)	135µA
Output Z (Typ.)	250Ω

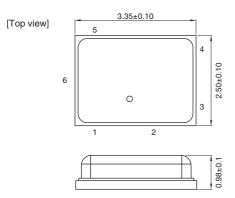
OTHERS

Operating temperature range	0 to 85°C
Packaging style	Emboss taping (330mm reel, tape width 8mm)
Package quantity	9,000 pieces
Product weight	0.02g

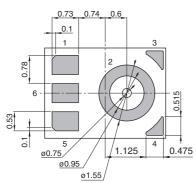
A Please be sure to request delivery specifications that provide further details on the features and specifications of the products for proper and safe use. Please note that the contents may change without any prior notice due to reasons such as upgrading. 20201115

MMICT4078-00-908 (Analog output (equilibrium))

SHAPE & DIMENSIONS



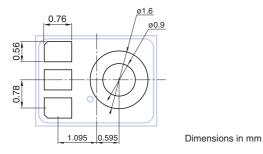
[Bottom view]



Terminal functions

1	OUTP	balanced output +
2	GND	ground
3	KOA	keep out area, no structure on PCB recommended
4	KOA	keep out area, no structure on PCB recommended
5	Vdd	power
6	OUTN	balanced output -

RECOMMENDED LAND PATTERN



PORT LOCATION: Bottom


ELECTRICAL CHARACTERISTICS

Sensitivity -38dBV/Pa ±1dBV/Pa at 1kHz		
SN	66dB(A)	
THD (Typ.)	10% at 135dB SPL, 1kHz	
PSRR (Typ.)	90dB at 1kHz sine wave, 200mVp-p	
Current consumption (Typ.)	250µA	
Output Z (Typ.)	250Ω	


OTHERS

Operating temperature range	–40 to 85°C
Packaging style	Emboss taping (330mm reel, tape width 8mm)
Package quantity	9,000 pieces
Product weight	0.019g

A Please be sure to request delivery specifications that provide further details on the features and specifications of the products for proper and safe use. Please note that the contents may change without any prior notice due to reasons such as upgrading. (5/7)20201115



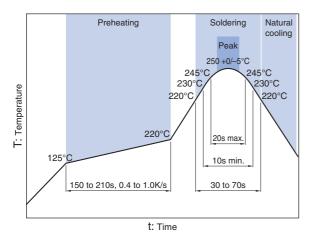




mems_microphone_commercial_mmic_en

MMIC series

RECOMMENDED REFLOW PROFILE

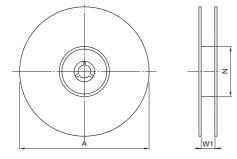


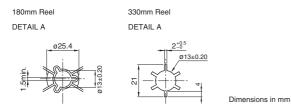
Wetting temperature	Ramp rate	Cooling Rate	
Tmin			
230°C +5/-0°C for 10±1s	3K/s max.	3K/s max.	

Note : Specified at solder pads

PACKAGING STYLE

REEL DIMENSIONS, PACKAGE QUANTITY

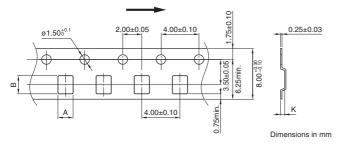




A	W1	Ν	quantity (pcs/reel)
180	8.4	60	3000
330	8.4	100	9000
330	8.4	100	9000
330	8.4	100	9000
	330 330	330 8.4 330 8.4	330 8.4 100 330 8.4 100

· These values are typical values.

TAPE DIMENSIONS



	Dimensions in mm			
	A	В	К	
MMIC271609T4064C0300	2.05±0.05	3.00±0.05	1.15±0.05	
MMIC332509T4081C0900	2.70±0.05	3.55±0.05	1.2±0.1	
MMICT4076-00-908	2.70±0.05	3.55±0.05	1.2±0.1	
MMICT4078-00-908	2.70±0.05	3.55±0.05	1.2±0.1	

A Please be sure to request delivery specifications that provide further details on the features and specifications of the products for proper and safe use. Please note that the contents may change without any prior notice due to reasons such as upgrading. (6/7)20201115

001	4	4	E

REMINDERS FOR USING THESE PRODUCTS

Before using these products, be sure to request the delivery specifications.

SAFETY REMINDERS

Please pay sufficient attention to the warnings for safe designing when using this products.

▲ REMINDERS

LEGAL DISCLAIMER

The products listed on this catalog are intended for use in general electronic equipment (AV equipment, telecommunications equipment, home appliances, amusement equipment, computer equipment, personal equipment, office equipment, measurement equipment, industrial robots) under a normal operation and use condition.

The products are not designed or warranted to meet the requirements of the applications listed below, whose performance and/or quality require a more stringent level of safety or reliability, or whose failure, malfunction or trouble could cause serious damage to society, person or property.

Please understand that we are not responsible for any damage or liability caused by use of the products in any of the applications below or for any other use exceeding the range or conditions set forth in this specification sheet.

Aerospace/aviation equipment Transportation equipment (cars, electric trains, ships, etc.) Medical equipment Power-generation control equipment Atomic energy-related equipment Seabed equipment Transportation control equipment Public information-processing equipment Military equipment Electric heating apparatus, burning equipment Disaster prevention/crime prevention equipment Safety equipment Other applications that are not considered general-purpose applications

When using this product in general-purpose applications, you are kindly requested to take into consideration securing protection circuit/ equipment or providing backup circuits, etc., to ensure higher safety.