Gain Equalizers

EQY-XX-24+ Series

50 Ω DC to 20 GHz



CASE STYLE: MC1631-1

The Big Deal

- Excellent Return Loss, 20dB typ.
- Wide bandwidth, DC 20 GHz
- Small Size, 2 mm x 2 mm

Product Overview

EQY-XX-24+ Series of absorptive Gain Equalizers are fabricated using highly repetitive GaAs IPD* MMIC process incorporating resistors, capacitors and inductors having negative insertion loss slope. EQYs are available with nominal attenuation slope of 0,2,3,5,6,8,10,12 dB. They are packaged in tiny 2 x 2 mm 8-Lead MCLPTM package.

Key Features

Feature	Advantages
Negative Insertion Loss Slope vs. Frequency	Useful for compesating negative gain slope of amplifiers, receivers, transmitters to achieve flat gain versus frequency.
Wide range of values 0,2,3,5,6,8,10,12 dB	Enables circuit designer to change nominal insertion loss values without mother-board redesign making the EQY-XX-24+ Series ideal for select at test application.
Wideband operation, DC to 20 GHz	Supports a wide array of applications including wireless cellular, microwave communications, satellite, defense and aerospace, medical broadband and optic applications.
Excellent Power Handling Capability	Enables its use at the output of a variety of amplfiers
Small Size and simple to use (2 mm x 2 mm)	As a single chip solution, the EQY-XX-24+ Series occupies less board space than a lumped element approach, minimizes component count and ensures repeatable performance over wide frequency range.

^{*}GaAs IPD (Gallium Arsenide Integrated Passive Device)

EQY-6-24+


 50Ω 6dB DC to 20 GHz

Product Features

- 6.3 dB Slope
- Small Package 2 x 2 mm MCLP
- Wide Bandwidth, DC-20 GHz
- Excellent Return Loss, 20 dB typ.

Typical Applications

- Fixed Satellite
- Mobile
- Radio location
- Space research



Generic photo used for illustration purposes only

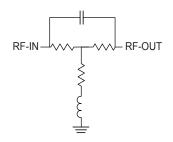
CASE STYLE: MC1631-1

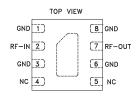
+RoHS Compliant
The +Suffix identifies RoHS Compliance. See our web site for RoHS Compliance methodologies and qualifications

General Description

EQY-6-24+ is an absorptive Gain Equalizer fabricated using highly repetitive GaAs IPD MMIC process incorporating resistors, capacitors and inductors having negative insertion loss slope. EQY-6-24+ has a nominal attenuation slope of 6.3 dB and is packaged in tiny 2 x 2 mm, 8-Lead MCLP™ package.

simplified schematic & pad description





Function	Pad Number	Description
RF-IN	2	RF-Input pad
RF-OUT	7	RF-Output pad
GND	1,3,6,8 & Paddle	Ground
NC	4,5	No connection, connected to ground externally

Electrical Specifications 1 at 25 °C, 50 Ω , unless otherwise noted.

Parameter	Condition (GHz)	Min.	Тур.	Max.	Units
Frequency Range		DC		20	GHz
Insertion Loss	0.01	6.5	6.8	7.1	dB
	5	_	6.0	_	
	10	_	3.8	_	
	18	0.6	0.9	1.2	
	20	_	0.5	_	
VSWR	0.01 -5	_	1.11	_	:1
	5 - 10	_	1.22	_	
	10 - 18	_	1.31	_	
	18 - 20	_	1.16	_	

^{1.} Measured on Mini-Circuits Characterization Test Board TB-EQY-6-24+. See Characterization Test Circuit (Fig. 1)

Absolute Maximum Ratings²

Operating Case Temperature	-55°C to 105°C
Storage Temperature	-65°C to 150°C
RF Input Power ³	31 dBm

^{2.} Permanent damage may occur if any of these limits are exceeded.
3. Derates linearly to 29 dBm at 105°C

Characterization Test Circuit

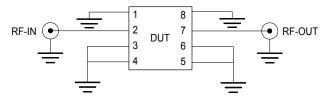
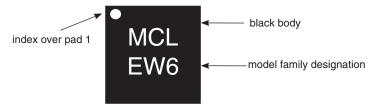


Fig 1. Block Diagram of Test Circuit used for characterization. Test Board TB-EQY-6-24+ Conditions: Attenuation & Return Loss Pin=0 dBm

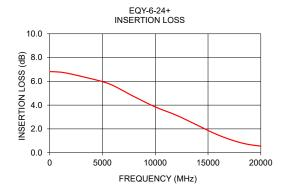
Product Marking

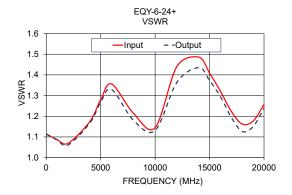


Marking may contain other features or characters for internal lot control

Typical Performance Data at 25°C

Frequency (MHz)	Insertion Loss (dB)	Input VSWR (:1)	Output VSWR (:1)
10	6.82	1.11	1.11
1000	6.77	1.09	1.08
2000	6.62	1.07	1.06
4000	6.20	1.17	1.17
5000	5.97	1.28	1.27
6000	5.65	1.36	1.33
8000	4.71	1.21	1.18
10000	3.85	1.15	1.13
12000	3.15	1.44	1.36
14000	2.31	1.49	1.44
15000	1.87	1.41	1.37
16000	1.47	1.32	1.29
17000	1.14	1.22	1.19
18000	0.86	1.16	1.13
19000	0.66	1.18	1.15
20000	0.55	1.26	1.24



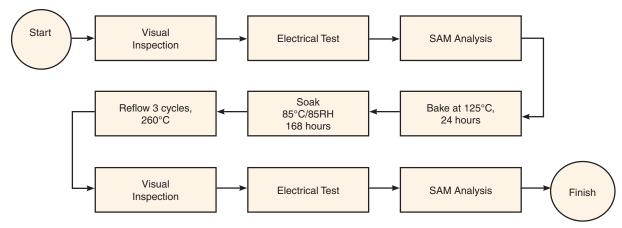


Additional Detailed Technical Information additional information is available on our dash board. To access this information click here		
Performance Data	Data Table	
	Swept Graphs	
Case Style	MC1631-1 Plastic package, Lead finish: Matte-tin	
F66		
Standard quantities available on reel	7" reels with 20, 50, 100, 200, 500,1K or 2K devices	
Suggested Layout for PCB Design	PL-618	
Evaluation Board	TB-EQY-6-24+	
Environmental Ratings	ENV08T1	

ESD Rating

Human Body Model (HBM): Class 2 (Pass 2000V) in accordance with ANSI/ESD STM 5.1 - 2001 Machine.

MSL Test Flow Chart



Additional Notes

- A. Performance and quality attributes and conditions not expressly stated in this specification document are intended to be excluded and do not form a part of this specification document.
- B. Electrical specifications and performance data contained in this specification document are based on Mini-Circuit's applicable established test performance criteria and measurement instructions.
- C. The parts covered by this specification document are subject to Mini-Circuits standard limited warranty and terms and conditions (collectively, "Standard Terms"); Purchasers of this part are entitled to the rights and benefits contained therein. For a full statement of the Standard Terms and the exclusive rights and remedies thereunder, please visit Mini-Circuits' website at www.minicircuits.com/MCLStore/terms.jsp

