

DR-45 Series

45Watts single output industrial DIN-Rail power supply



Features:

- Universal AC input/Full range
- Protections: Short circuit / Overload / Over voltage / Over temperature
 - Cooling by free air convection
- Can be installed on DIN rail TS-35/7.5 or 15
- UL 508(industrial control equipment)approved
- LED indicator for power on
- 100% full load burn-in test
- Fix switching frequency at 100KHz
- 3 years warranty



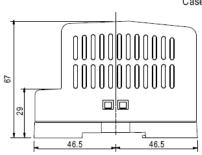
SPECIFICATION

DC voltage	Model		DR-45-05	DR-45-12	DR-45-15	DR-45-24		
Current Range		DC voltage	5V	12V	15V	24V		
Rated Power 25 watts 42 Watts 42 Watts 48 Watts	Outsut	Rated Current	5A	3.5A	2.8A	2A		
Note 2		Current Range	0 ~ 5A	0 ~ 3.5A	0 ~ 2.8A	0 ~ 2A		
Note 2* 100mVp-p 200mVp-p 240mVp-p 480mVp-p		Rated Power	25 watts	42 Watts	42 Watts	48 Watts		
Voltage ADJ. Range		```	100mVp-p	200mVp-p	240mVp-p	480mVp-p		
Line Regulation	Output	Voltage ADJ. Range	4.75 ~ 5.5V	10.8 ~ 13.2V	13.5 ~ 16.5V	21.6 ~ 26.4V		
Load Regulation		Voltage Tolerance *Note.3*	±2.0%	±1.0%	±1.0%	±1.0%		
Setup, Rise Time		Line Regulation	±1.0%					
Hold Up Time (Typ.) 100ms/230VAC at full load		Load Regulation	±1.0%					
Voltage Range		Setup, Rise Time	800ms, 60ms/230VAC at full load					
Prequency Range		Hold Up Time (Typ.)	100ms/230VAC at full load					
Protection Protection Protection Over Temperature Over Tempe		Voltage Range	85 ~ 264VAC 120 ~ 370VDC					
AC Current (Typ.) 1.5A/115VAC 0.75A/230VAC Inrush Current (Typ.) Cold Start 28A/115VAC 56A/230VAC Leakage Current < 105 ~ 150% rated output power Overload Protection type : Constant current limiting, recovers automatically after fault condition is removed Over Voltage 5.75 ~ 6.75V 13.8 ~ 16.2V 17.25 ~ 20.25V 27.6 ~ 32.4V Protection type : Shut off o/p voltage, clamping by zener diode Over Temperature Tj135°C typically (U1) detect on heat sink of power transistor Protection type : Shut down o/p voltage, re-power on to recover Working Temp10 ~ +50°C (Refer to output load derating curve) Working Humidity 20 ~ 90% RH (non-condensing) Storage Temp., Humidity -20 ~ 85°C, 10 ~ 95%RH Temp. Coefficient ±0.03%/°C (0 ~ 50°C) Vibration 10 ~ 500Hz, 2G 10min./1 cycle, period for 60min. each along X, Y, Z axes; Mounting : Compliance to IEC60068-2-6 Safety & EMC Safety Standards UL508, TUV EN60950-1 approved		Frequency Range	47 ~ 63Hz					
AC Current (Typ.) 1.5A/115VAC 0.75A/230VAC	Input	Efficiency (Typ.)	72%	77%	77%	80%		
Leakage Current Covering Covering	mpat	AC Current (Typ.)	1.5A/115VAC 0.75	A/230VAC				
Protection Over Voltage Over Temperature Working Temp. Working Humidity Environment Environment Vibration Safety & EMC Safety & EMC Safety Standards 105 ~ 150% rated output power Protection type : Constant current limiting, recovers automatically after fault condition is removed 105 ~ 150% rated output power Protection type : Constant current limiting, recovers automatically after fault condition is removed 13.8 ~ 16.2V		Inrush Current (Typ.)	Cold Start 28A/115VAC	56A/230VAC				
Protection Over Voltage Over Temperature Working Temp. Vorking Humidity Environment Environment Environment Vibration Vibration Over Voltage Over Indian (10 - 500Hz, 2G 10min./1 cycle, period for 60min. each along X, Y, Z axes; Mounting : Compliance to IEC60068-2-6 Safety & EMC Safety Standards Protection type : Constant current limiting, recovers automatically after fault condition is removed 17.25 ~ 6.75V		Leakage Current	<1mA/240VAC					
Protection Over Voltage Tj135°C typically (U1) detect on heat sink of power transistor Protection type: Shut down o/p voltage, re-power on to recover Working Temp. Working Humidity Tinp. Coefficient 10 ~ 90% RH (non-condensing) Storage Temp., Humidity Temp. Coefficient 10 ~ 500Hz, 2G 10min./1 cycle, period for 60min. each along X, Y, Z axes; Mounting: Compliance to IEC60068-2-6 Safety & EMC Safety Standards Vibration Tinp. Coefficient 10 ~ 500Hz, 2G 10min./1 cycle, period for 60min. each along X, Y, Z axes; Mounting: Compliance to IEC60068-2-6 Safety Standards VID Safety Standards Vibration Vibration Tinp. Coefficient 10 ~ 500Hz, 2G 10min./1 cycle, period for 60min. each along X, Y, Z axes; Mounting: Compliance to IEC60068-2-6		Overload	105 ~ 150% rated output power					
Over Voltage Over Temperature Tj135℃ typically (U1) detect on heat sink of power transistor Protection type : Shut down o/p voltage, re-power on to recover Working Temp. Working Humidity 20 ~ 90% RH (non-condensing) Storage Temp., Humidity Temp. Coefficient ±0.03%/℃ (0 ~50℃) Vibration Compliance to IEC60068-2-6 Safety & EMC Safety Standards Protection type : Shut off o/p voltage, clamping by zener diode Tj135℃ typically (U1) detect on heat sink of power transistor Protection type : Shut down o/p voltage, re-power on to recover Vibration 10 ~ 50℃ (Refer to output load derating curve) 20 ~ 90% RH (non-condensing) -20 ~ 85℃, 10 ~ 95%RH Temp. Coefficient ±0.03%/℃ (0 ~50℃) Compliance to IEC60068-2-6 Safety Standards UL508, TUV EN60950-1 approved			,					
Protection type: Shut off o/p voltage, clamping by zener diode Tj135°C typically (U1) detect on heat sink of power transistor Protection type: Shut down o/p voltage, re-power on to recover Working Temp. Working Humidity 20 ~ 90% RH (non-condensing) Storage Temp., Humidity -20 ~ 85°C, 10 ~ 95%RH Temp. Coefficient 10 ~ 500Hz, 2G 10min./1 cycle, period for 60min. each along X, Y, Z axes; Mounting: Compliance to IEC60068-2-6 Safety & EMC Safety Standards UL508, TUV EN60950-1 approved	Protection	Over Voltage	5.75 ~ 6.75V	13.8 ~ 16.2V	17.25 ~ 20.25V	27.6 ~ 32.4V		
Over Temperature Protection type: Shut down o/p voltage, re-power on to recover Working Temp. -10 ~ +50°C (Refer to output load derating curve) Working Humidity 20 ~ 90% RH (non-condensing) Storage Temp., Humidity -20 ~ 85°C, 10 ~ 95%RH Temp. Coefficient ±0.03%/°C (0 ~50°C) Vibration 10 ~ 500Hz, 2G 10min./1 cycle, period for 60min. each along X, Y, Z axes; Mounting: Compliance to IEC60068-2-6 Safety & EMC Safety Standards UL508, TUV EN60950-1 approved								
Protection type: Shut down o/p voltage, re-power on to recover Working Temp10 ~ +50℃ (Refer to output load derating curve) Working Humidity 20 ~ 90% RH (non-condensing) Storage Temp., Humidity -20 ~ 85℃, 10 ~ 95%RH Temp. Coefficient ±0.03%/℃ (0 ~50℃) Vibration 10 ~ 500Hz, 2G 10min./1 cycle, period for 60min. each along X, Y, Z axes; Mounting: Compliance to IEC60068-2-6 Safety & EMC Safety Standards UL508, TUV EN60950-1 approved		Over Temperature	Tj135℃ typically (U1) detect on heat sink of power transistor					
Working Humidity 20 ~ 90% RH (non-condensing) Storage Temp., Humidity -20 ~ 85℃, 10 ~ 95%RH Temp. Coefficient ±0.03%/℃ (0 ~50℃) Vibration 10 ~ 500Hz, 2G 10min./1 cycle, period for 60min. each along X, Y, Z axes; Mounting : Compliance to IEC60068-2-6 Safety & EMC Safety Standards UL508, TUV EN60950-1 approved			Protection type : Shut down o/p voltage, re-power on to recover					
Environment Storage Temp., Humidity -20 ~ 85℃, 10 ~ 95%RH Temp. Coefficient ±0.03%/℃ (0 ~50℃) Vibration 10 ~ 500Hz, 2G 10min./1 cycle, period for 60min. each along X, Y, Z axes; Mounting: Compliance to IEC60068-2-6 Safety & EMC Safety Standards UL508, TUV EN60950-1 approved		Working Temp.	-10 ~ +50℃ (Refer to output load derating curve)					
Environment Temp. Coefficient ±0.03%/℃ (0 ~50℃) Vibration 10 ~ 500Hz, 2G 10min./1 cycle, period for 60min. each along X, Y, Z axes; Mounting : Compliance to IEC60068-2-6 Safety & EMC Safety Standards UL508, TUV EN60950-1 approved	Environment	Working Humidity	20 ~ 90% RH (non-condensing)					
Temp. Coefficient ±0.03%/℃ (0 ~50℃) 10 ~ 500Hz, 2G 10min./1 cycle, period for 60min. each along X, Y, Z axes; Mounting : Compliance to IEC60068-2-6 Safety & EMC Safety Standards UL508, TUV EN60950-1 approved		Storage Temp., Humidity	-20 ~ 85℃, 10 ~ 95%RH					
Vibration Compliance to IEC60068-2-6 Safety & EMC Safety Standards UL508, TUV EN60950-1 approved		Temp. Coefficient	±0.03%/℃ (0 ~50℃)					
edicty standards		Vibration						
Note4 Withstand Voltage I/P-O/P : 3KVAC I/P-FG : 1.5KVAC O/P-FG : 0.5KVAC	Safety & EMC	Safety Standards	UL508, TUV EN60950-1 approved					
vitalistatia voltage	*Note4*	Withstand Voltage	I/P-O/P: 3KVAC I/P-FG: 1.5KVAC O/P-FG: 0.5KVAC					
Isolation Resistance I/P-O/P, IP-FG, O/P-FG : 100M Ohms/500VDC			I/P-O/P, IP-FG, O/P-FG : 100M Ohms/500VDC					
EMI conduction & Radiation Compliance to EN55011, EN55022 (CISPR22) Class B		EMI conduction & Radiation	Compliance to EN55011, EN55022 (CISPR22) Class B Compliance to EN61000-3-2, -3					
Harmonic Current Compliance to EN61000-3-2, -3		Harmonic Current						

	EMS Immunity	Compliance to EN61000-4-2, 3, 4, 5, 6, 8, 11, ENV50204, EN55024, EN61000-6-2 (EN50082-2), heavy industry level, criteria A		
Others	MTBF	364.6K hrs min. MIL-HDBK-217F (25℃)		
	Dimension	93 x 78 x 67mm (L x W x H)		
	Packing	0.31Kg; 48pcs/16.1Kg/1.3CUFT		
Note	 All parameters NOT specially mentioned are measured at 230VAC input, rated load and 25℃ of ambient temperature. Ripple & noise are measured at 20MHz of bandwidth by using a 12" twisted pair-wire terminated with a 0.1uf & 47uf parallel capacitor. Tolerance: includes set up tolerance, line regulation and load regulation. The power supply is considered a component which will be installed into a final equipment. The final equipment must be re-confirmed that it still meets EMC directives. 			

DIMENSIONS

Case No. 918A Unit:mm

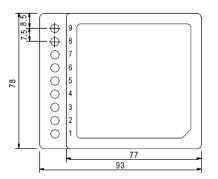




Install DIN rail TS35/7.5 or TS35/15

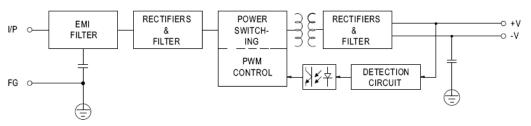
Terminal Pin No. Assignment

Pin No.	Assignment	Pin No.	Assignment
1	AC/L	6,7	DC OUTPUT+V
2	AC/N	8	LED
3	FG ⊕	9	+V ADJ.
4,5	DC OUTPUT -V		

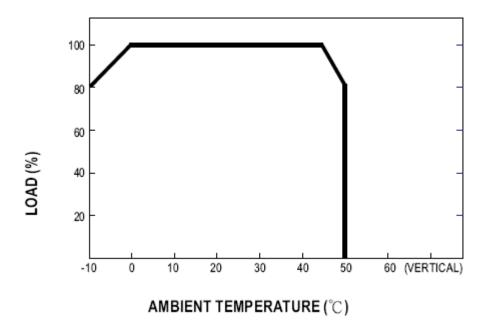


BLOCK DIAGRAM

fosc:100KHz



DERATING CURVE



STATIC CHARACTERISTICS (24V)

