


Type TE Series

Key Features

- **■** Mullite Coated
- Up to 2500W Power Rating
- Corrugated Ribbon Element for Rapid Cooling
- 3x Overload for 5 Seconds
- Custom Terminations / Leads Available
- **■** Flameproof Construction

Applications

- Large Electrical and Production Machinery
- **Load Test Simulation**
- Motor Start/Stop Cycles
- **■** Dynamic Braking
- **■** Equipment Discharge



TE Connectivity is a leading supplier of standard and custom-designed power resistors for industrial, control and general- purpose applications.

The TE range of Mullite coated tubular ceramic core resistors have a corrugated ribbon element for rapid cooling effect to enable up to 2500W power handling capability. Designed for heavy duty machinery, electrical equipment, motor control etc. requiring stability and reliability.

Test Method -Electrical

Test Item	Specification	Test Details
Life (Moisture Load):	40°C 95% RH 1000 hour on-off cycle	ΔR ±3.0%
Short Term Overload:	3 x rated wattage, 5 seconds	-
Flammability:	16x rated power, 5 minutes	No Flames
Insulation Resistance:	DC 500V	Over 100MΩ
Voltage Resistibility:	AC 2500V 1 minute	Free of damage or flying arc
Resistor Strength:	Strength: 200N, 30 seconds Free of visible dama	
Terminal Strength:	Ual: 45N, 30 seconds Free of visible damage	
		$R \leq \pm \; (1\%R + 0.05\Omega)$



Type TE Series

Specifications-Electrical

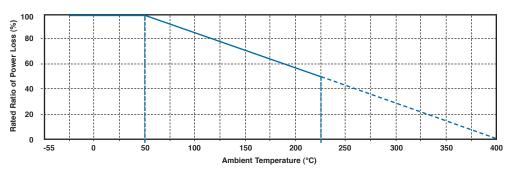
Resistance Range (Ohms) See Resistance Range Chart below	
Selection Series	E12
Tolerance	+/-5%, +/-10% as per Resistance Range Chart below

Туре	Resistance Value	Tolerance	
	R10 – R99	10%	
50W	1R0 – 2K7	5%	
	R10 – R99	10%	
60W	1R0 – 2K7	5%	
	R10 – R99	10%	
80W	1R0 – 2K7	5%	
100W	1R0 – 2K7	5%	
120W	1R0 – 2K7	5%	
150W	1R0 – 2K7	5%	
200W	1R0 – 2K7	5%	
300W	1R0 – 2K7	5%	
400W	1R0 – 2K7	5%	
500W	1R0 – 2K7	5%	
600W	1R0 – 2K7	5%	
750W	1R0 – 2K7	5%	
1000W	1R0 – 2K7	5%	
1200W	1R0 – 2K7	5%	
1500W	1R0 – 2K7	5%	
2000W	1R0 – 2K7	5%	
2500W	1R0 – 2K7	5%	

Characteristics - Environmental

Temperature Coefficient of Resistance:	Within ±440ppm/°C
Rated Power Free Air:	50 to 2500 Watts
Operating Temperature Range	-25°C to +225°C

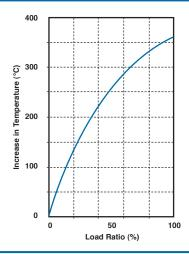
Derating Curve



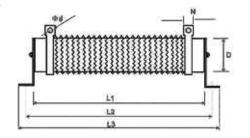


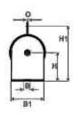
Type TE Series

Temperature Rise



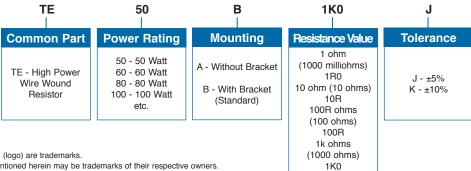
Dimensions





Rated	Dimensions										
Power	L1	L2	L3	D	_			H1			
(W)	(±2)	(±5)	(±3)	(±2)	В	B1	Н	(±3)	N	d	0
50	102	124	146	28	6.5	28	28	61	10	4.5	1.2
60	102	124	146	28	6.5	28	28	61	10	4.5	1.2
80	152	174	196	28	6.5	28	28	61	10	4.5	1.2
100	182	204	226	28	6.5	28	28	61	10	4.5	1.2
120	182	204	226	28	6.5	28	28	61	10	4.5	1.2
150	195	217	239	40	8	40	41	81	12	5.5	2.0
200	195	217	239	40	8	40	41	81	12	5.5	2.0
300	282	304	326	40	8	40	41	81	12	5.5	2.0
400	282	304	326	40	8	40	41	81	12	5.5	2.0
500	316	338	360	50	8	50	45	101	16	6	2.0
600	345	367	389	40	8	40	41	81	12	5.5	2.0
750	316	338	360	50	8	50	45	101	16	6	2.0
1000	300	325	350	60	8.5	60	60	119	16	6	2.0
1200	415	440	465	60	8.5	60	60	119	16	6	2.0
1500	415	440	465	60	8.5	60	60	119	16	6	2.0
2000	510	535	560	60	8.5	60	60	119	16	6	2.0
2500	600	625	650	60	8.5	60	60	119	16	6	2.0

How to Order



TE Connectivity, TE connectivity (logo) and TE (logo) are trademarks. Other logos, product and Company names mentioned herein may be trademarks of their respective owners.

While TE has made every reasonable effort to ensure the accuracy of the information in this datasheet, TE does not guarantee that it is error-free, nor does TE make any other representation, warranty or guarantee that the information is accurate, correct, reliable or current. TE reserves the right to make any adjustments to the information contained herein at any time without notice. TE expressly disclaims all implied warranties regarding the information contained herein, including, but not limited to, any implied warranties of merchantability or fitness for a particular purpose. The dimensions in this datasheet are for reference purposes only and are subject to change without notice. Specifications are subject to change without notice. Consult TE for the latest dimensions and design specifications.