SL1003A Series



Agency Approvals

AGENCY	AGENCY FILE NUMBER
9 1	E128662

3 Electrode GDT Graphical Symbol



Additional Information



Datasheet





Samples

Description

The SL1003A series has been especially developed for Broadband equipment. Special design features provide high levels of protection against fast rising transients in the 100V/µs to 1kV/µs range usually caused by lightning disturbances.

These devices have ultra low capacitance 1.5pF and present insignificant signal losses up to 1.5GHz. These devices are extremely robust and are able to divert a 5000A pulse without destruction. For AC Power Cross of long duration, over-current protection is recommended.

Features

- RoHS compliant
- Low insertion loss
- Surface mountable
- 5kA surge capability tested with 8/20/µs pulse as defined by IEC 61000-4-5
- GHz working frequency
- Excellent response to fast rising transients

Applications

- Broadband equipment
- ADSL equipment
- XDSL equipment

• Can be used to meet Telcordia GR1089 without series resistance

RoHS

1.11

- 10/700 6kV capability, as per ITU-Tk.21, enhanced test level
- 2000 Amp 2/10µs surge rating
- Satellite and CATV equipment
- General telecom equipment

Gas Discharge Tubes SL1003A Series



Electrical Characteristics

Device Specifications (at 25°C)					Life Ratings									
Part Number	DC Breakdown in Volts ^{1,2,3} (@100V/s)		Impulse Breakdown in Volts ^{2,3} (@100V/µs)	Impulse Breakdown In Volts ^{2,3} (@1kV/µs)	Insulation Resistance	tance (@1MHz	Arc Voltage (on state Voltage) @1Amp Min	Surge Life (@200A 10/1000µs)	Nominal Impulse Discharge Current (8/20µs)	Nominal AC Discharge Current (10x1s @50Hz)	AC Discharge Current (9 Cycles @ 50Hz)	DC Holdover Voltage ⁴	Max Impulse Discharge Current (1 Application)	
	MIN	TYP	MAX	MAX		MIN	MAX	TYP					TYP	@ 10/350µs
SL1003A090	72	90	108		700	$ \begin{array}{c} 10^{9}\Omega\\(at 50V)\\ \\ 10^{9}\Omega\\(at 100V) \end{array} $ 1.5 pF							50 V	
SL1003A230	184	230	276	600										
SL1003A250	200	250	300		750									
SL1003A260	210	260	310				~10 to 35 V	300 shots	10 shots (@10kA)	10 A	30 A		2 kA	
SL1003A300	240	300	360	750	850									
SL1003A350	280	350	420	800	900								135 V	
SL1003A400	320	400	480	850	950									
SL1003A450	360	450	540	900	1000									
SL1003A500	400	500	600	1100	1400									

Notes:

1. At delivery AQL 0.65 level II, DIN ISO 2859

2. In ionized mode, tested according to ITU-T Rec. K.12

Comparable to the silicon measurement Switching Voltage (Vs)
 Reference REA PE-80, 0.2A. Tested to ITU-T Rec. K.12 and REA PE-80 < 150 msecs.

Product Characteristics

Materials	Leaded Device: Tin-plated copper wire Core and Surface Mount: Dull Tin-plated			
Product Marking	Littelfuse 'LF' Mark, voltage and date code			

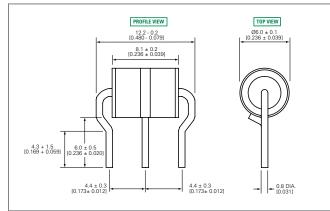
Glow to Arc Transition Current	~1 Amp
Glow Voltage	~60 to 200 Volts
Storage and Operational Temperature	-40 to +90°C



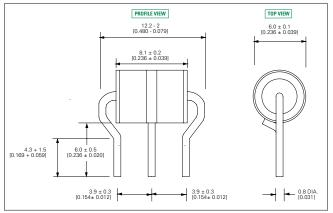
Device Dimensions

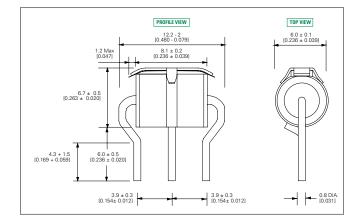
For SL1003A series:

'R' Type Radial Lead Devices (SL1003AxxxR-001)



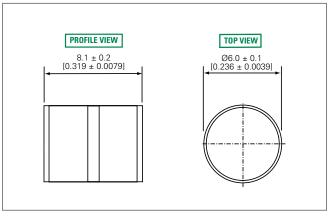
'R' Type Radial Lead Devices (SL1003AxxxR and SL1003AxxxRF)



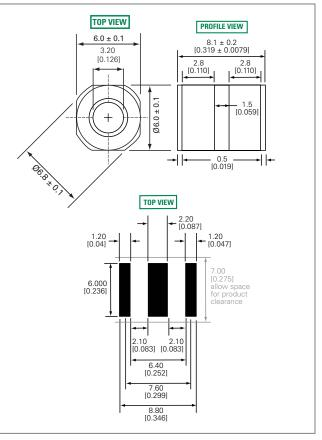


Dimensions are in millimeters [and inches]





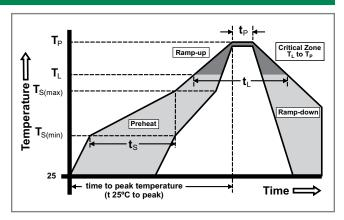
'SM' Type Surface Mount Devices



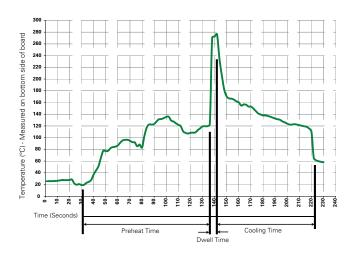


Soldering Parameters - Reflow Soldering (Surface Mount Devices)

Reflow Co	ndition	Pb-free assembly		
	-Temperature Min (T _{s(min)})	150°C		
Pre Heat	-Temperature Max (T _{s(max)})	200°C		
	-Time (Min to Max) (t _s)	60 – 180 seconds		
Average R (T _L) to pea	amp-up Rate (LiquidusTemp k)	3°C/second max.		
$T_{S(max)}$ to T_{L}	- Ramp-up Rate	5°C/second max.		
Reflow	-Temperature (T_L) (Liquidus)	217°C		
	-Temperature (t _L)	60 – 150 seconds		
PeakTemp	erature (T _P)	260 ^{+0/-5} °C		
Time with Temperatu	in 5°C of Actual Peak ıre (t _p)	10 – 30 seconds		
Ramp-dov	vn Rate	6°C/second max.		
Time 25°C	to PeakTemperature (T _P)	8 minutes max.		
Do not exc	ceed	260°C		



Soldering Parameters - Wave Soldering (Thru-Hole Devices)



Recommended Process Parameters:

mmendation)	
n	
2-5 seconds	

Soldering Parameters - Hand Soldering

Solder Iron Temperature: 350° C +/- 5°C Heating Time: 5 seconds max.

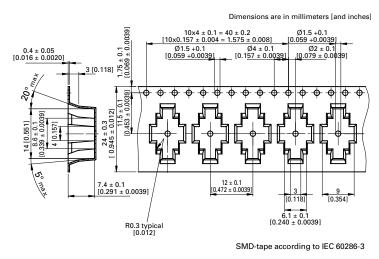


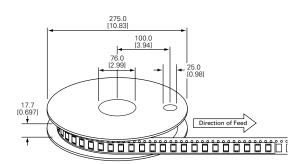
Packaging

'C' Type Core Items: Package bulk pack in polybag, 500 pcs/bag

'R' and 'RF' Type Radial Lead Items: Packed in tray, 100 pcs/tray

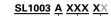
'SM' Type Surface Mount Items: Packaged tape and reel carrier, 700 pcs/reel (specifications below)





Dimensions are in millimeters [and inches]

Part Numbering System and Ordering Information



Type 3 Pole Arrestor

Voltage

Pin Configuration

- C = Core type (Packed in polybag, 500pcs/bag)
 R = Radial Lead without Failsafe (Packed in tray, 100pcs/tray)
 RF = Radial Lead with Failsafe (Packed in tray, 100pcs/tray)
- SM = Surface Mount (Packed in carrier and tape, 700pcs/reel)