N-Channel JFET 15V, 10 to 32mA, 35mS

Automotive JFET designed for compact and efficient designs and including high gain performance. AEC-Q101 qualified JFET and PPAP capable suitable for automotive applications.

Features

- Large | yfs |
- Small Ciss
- This small package enables sets to be smaller and thinner
- Ultralow noise figure
- Pb-Free and RoHS compliance
- AEC-Q101 qualified and PPAP capable

Typical Applications

- AM Tuner RF Amplifier
- Low Noise Amplifier

SPECIFICATIONS

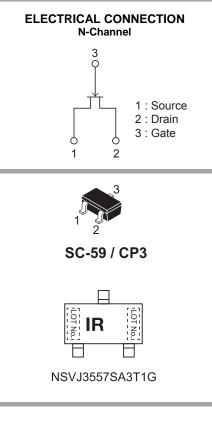
ABSOLUTE MAXIMUM RATINGS at Ta = 25°C (Note 1)

Parameter	Symbol	Value	Unit
Drain-to-Source Voltage	V _{DSX}	15	V
Gate-to-Drain Voltage	V _{GDS}	-15	V
Gate Current	IG	10	mA
Drain Current	۱ _D	50	mA
Allowable Power Dissipation	PD	200	mW
Operating Junction and Storage Temperature	T _{J,} T _{Stg}	-55 to+150	°C

Note 1 : Stresses exceeding those listed in the Maximum Ratings table may damage the device. If any of these limits are exceeded, device functionality should not be assumed, damage may occur and reliability may be affected.



www.onsemi.com



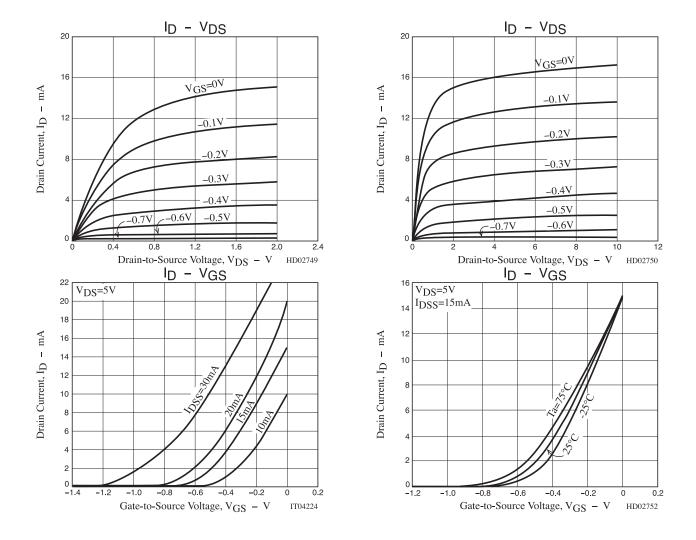
ORDERING INFORMATION

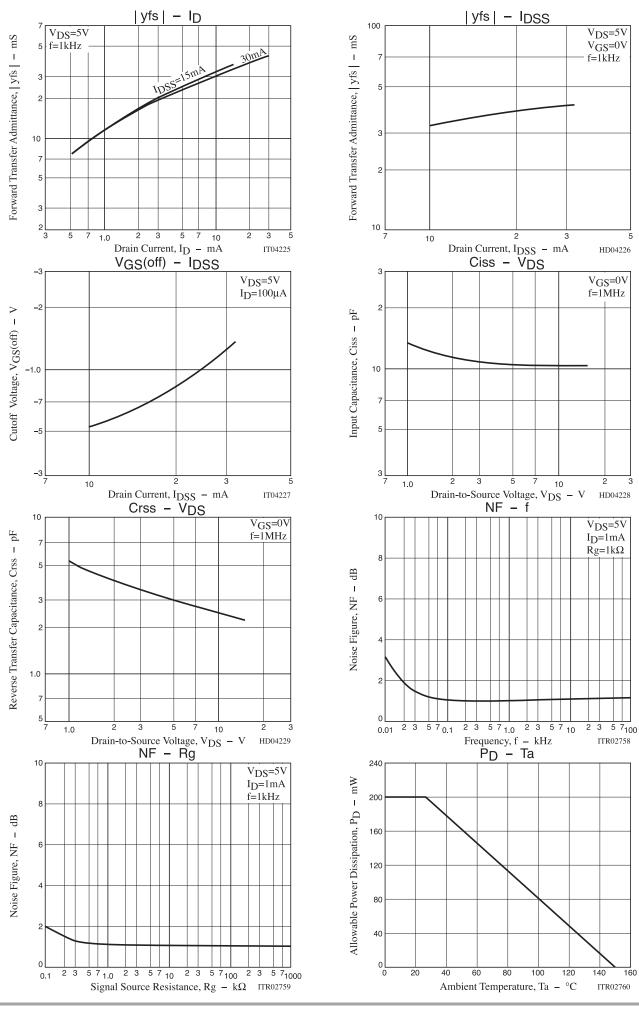
See detailed ordering and shipping information on page 5 of this data sheet

ELECTRICAL CHARACTERISTICS at Ta = 25°C (Note 2)

Deremeter	Cumbal	Conditions	Value			Unit	
Parameter	Symbol	/mbol Conditions		typ	max	Unit	
Gate-to-Drain Breakdown Voltage	V _(BR) GDS	$I_{G} = -10\mu A, V_{DS} = 0V$	-15			V	
Gate Cutoff Current	IGSS	$V_{GS} = -10V, V_{DS} = 0V$			-1	nA	
Cutoff Voltage	V _{GS(off)}	V _{DS} = 5V, I _D = 100μA	-0.3	-0.7	-1.5	V	
Drain Current	IDSS	V _{DS} = 5V, V _{GS} = 0V	10		32	mA	
Forward Transfer Admittance	yfs	V _{DS} = 5V, V _{GS} = 0V, f = 1kHz	24	35		mS	
Input Capacitance	Ciss	V _{DS} = 5V, V _{GS} = 0V, f = 1MHz		10		pF	
Reverse Transfer Capacitance	Crss	VDS - 3V, VGS - 3V, I - 10012		2.9		pF	
Noise Figure	NF	V_{DS} = 5V, Rg=1k Ω , I _D =1mA, f=1kHz		1		dB	

Note 2 : Product parametric performance is indicated in the Electrical Characteristics for the listed test conditions, unless otherwise noted. Product performance may not be indicated by the Electrical Characteristics if operated under different conditions.

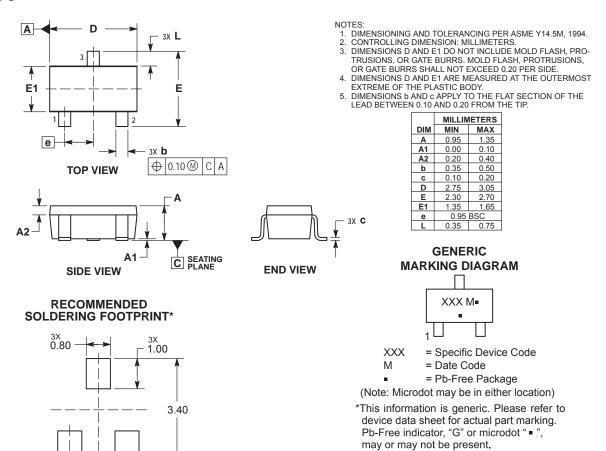




www.onsemi.com 3

PACKAGE DIMENSIONS unit : mm

SC-59 / CP3 CASE 318BJ ISSUE O



0.95 H

*For additional information on our Pb-Free strategy and soldering details, please download the ON Semiconductor Soldering and Mounting Techniques Reference Manual, SOLDERRM/D.

www.onsemi.com 4

ORDERING INFORMATION

Device	Marking	Package	Shipping
NSVJ3557SA3T1G	IR	SC-59 3-Lead / CP3 (Pb-Free)	3,000 / Tape & Reel

† For information on tape and reel specifications, including part orientation and tape sizes, please refer to our Tape and Reel Packaging Specifications Brochure, BRD8011/D. http://www.onsemi.com/pub_link/Collateral/BRD8011-D.PDF

ON Semiconductor and the ON logo are registered trademarks of Semiconductor Components Industries, LLC (SCILLC) or its subsidiaries in the United States and/or other countries. SCILLC owns the rights to a number of patents, trademarks, copyrights, trade secrets, and other intellectual property. A listing of SCILLC's product/patent coverage may be accessed at www.onsemi.com/site/pdf/Patent-Marking.pdf. SCILLC reserves the right to make changes without further notice to any products herein. SCILLC makes no warranty, representation or guarantee regarding the suitability of its products for any particular purpose, nor does SCILLC assume any liability arising out of the application or use of any product or circuit, and specifically disclaims any and all liability, including without limitation special, consequential or incidental damages. "Typical" parameters which may be provided in SCILLC data sheets and/or specifications can and do vary in different applications and actual performance may vary over time. All operating parameters, including "Typicals" must be validated for each customer application by customer's technical experts. SCILLC does not convey any license under its patent rights nor the rights of others. SCILLC products are not designed, intended, or authorized for use as components in systems intended for surgical implant into the body, or other applications intended to support or sustain life, or for any other application in which the failure of the SCILLC product could create a situation where personal injury or death may occur. Should Buyer purchase or use SCILLC products for any such unintended or unauthorized application, Buyer shall indemnify and hold SCILLC and its officers, employees, subsidiaries, affiliates, and distributors harmless against all claims, costs, damages, and expenses, and reasonable attorney fees arising out of, directly or indirectly, any claim of personal injury or death associated with such unintended or unauthorized use, even if such claim alleges that SCILLC was negligent re