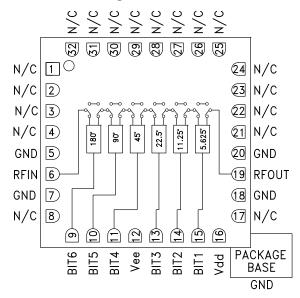


#### **Typical Applications**

The HMC642ALC5 is ideal for:

- EW Receivers
- Weather & Military Radar
- Satellite Communications
- Beamforming Modules
- Phase Cancellation

#### **Functional Diagram**



## HMC642ALC5

#### GaAs MMIC 6-BIT DIGITAL PHASE SHIFTER, 9 - 12.5 GHz

#### Features

Low RMS Phase Error: 4.5° Low Insertion Loss: 7 dB High Linearity: +35 dBm Positive Control Logic 360° Coverage, LSB = 5.625° 32 Lead 5x5mm SMT Package: 25mm<sup>2</sup>

#### **General Description**

The HMC642ALC5 is a 6-bit digital phase shifter which is rated from 9 to 12.5 GHz, providing 360 degrees of phase coverage, with a LSB of 5.625 degrees. The HMC642ALC5 features very low RMS phase error of 4.5 degrees and extremely low insertion loss variation of  $\pm$ 0.4 dB across all phase states. This high accuracy phase shifter is controlled with positive control logic of 0/+5V The HMC642ALC5 is housed in a compact 5x5 mm ceramic leadless SMT package and is internally matched to 50 Ohms with no external components.

#### Electrical Specifications $T_A = +25^{\circ}$ C, Vss= -5V, Vdd= +5V, control Voltage = 0/ +5V, 50 Ohm System

A , , , ,	<b>J</b>	, ,	1	
Parameter	Min.	Тур.	Max.	Units
Frequency Range	9		12.5	GHz
Insertion Loss*		7	10	dB
Input Return Loss*		14		dB
Output Return Loss*		11		dB
Phase Error*		±10	+18/-10	deg
RMS Phase Error		4.5		deg
Insertion Loss Variation*		±0.4		dB
Input Power for 1 dB Compression		30		dBm
Input Third Order Intercept		35		dBm
Control Voltage Current		<250		μA
Bias Control Current		<12		mA

Note: Major States Shown

Information furnished by Analog Devices is believed to be accurate and reliable. However, no responsibility is assumed by Analog Devices for its use, nor for any infringements of patents or other rights of third parties that may result from its use. Specifications subject to change without notice. No license is granted by implication or otherwise under any patent or patent rights of Analog Devices. Trademarks and registered trademarks are the property of their respective owners.

Downloaded from Arrow.com.

## HMC642A\* PRODUCT PAGE QUICK LINKS

Last Content Update: 02/23/2017

### 

View a parametric search of comparable parts.

#### EVALUATION KITS

• HMC642A Evaluation Board

#### DOCUMENTATION

#### Data Sheet

• HMC642ALC5: GaAs MMIC 6-Bit Digital Phase Shifter, 9-12.5 GHz Data Sheet

#### DESIGN RESOURCES

- HMC642A Material Declaration
- PCN-PDN Information
- Quality And Reliability
- Symbols and Footprints

#### DISCUSSIONS

View all HMC642A EngineerZone Discussions.

SAMPLE AND BUY

Visit the product page to see pricing options.

#### TECHNICAL SUPPORT

Submit a technical question or find your regional support number.

#### DOCUMENT FEEDBACK

Submit feedback for this data sheet.

This page is dynamically generated by Analog Devices, Inc., and inserted into this data sheet. A dynamic change to the content on this page will not trigger a change to either the revision number or the content of the product data sheet. This dynamic page may be frequently modified.

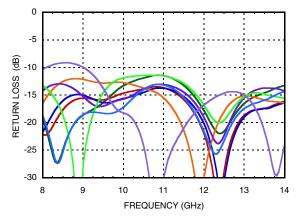


## HMC642ALC5

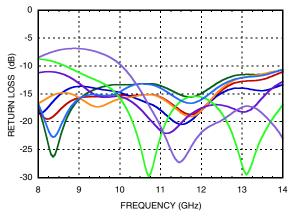
## ROHSV EARTH FRIENDLY

#### Insertion Loss, Major States Only -2 (qB) -4 **INSERTION LOSS** -6 -8 -10 -12 12 13 8 9 10 11 14 FREQUENCY (GHz)

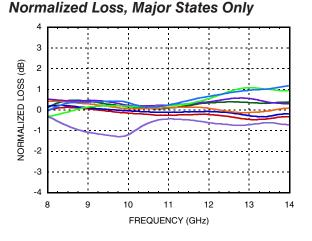
Input Return Loss, Major States Only



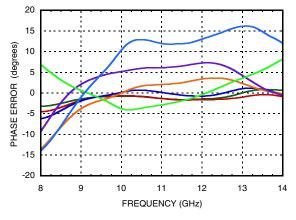
Output Return Loss, Major States Only

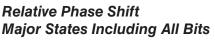


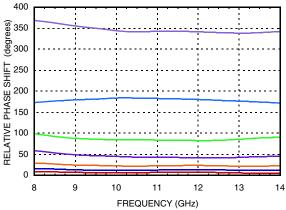
#### GaAs MMIC 6-BIT DIGITAL PHASE SHIFTER, 9 - 12.5 GHz



#### Phase Error, Major States Only







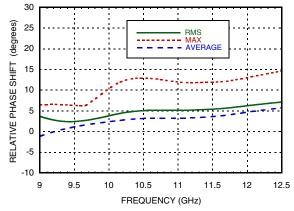
Information furnished by Analog Devices is believed to be accurate and reliable. However, no responsibility is assumed by Analog Devices for its use, nor for any infringements of patents or other rights of third parties that may result from its use. Specifications subject to change without notice. No license is granted by implication or otherwise under any patent or patent rights of Analog Devices. Trademarks and registered trademarks are the property of their respective owners.

For price, delivery, and to place orders: Analog Devices, Inc., One Technology Way, P.O. Box 9106, Norwood, MA 02062-9106 Phone: 781-329-4700 • Order online at www.analog.com Application Support: Phone: 1-800-ANALOG-D

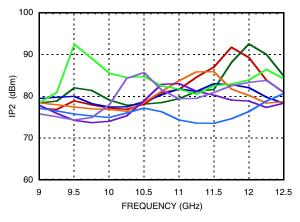


# ROHS V

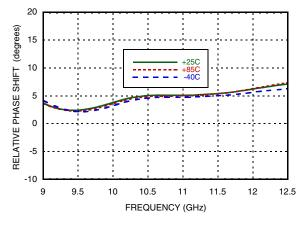
Relative Phase Shift, RMS, Average, Max, All States



Input IP2, Major States Only

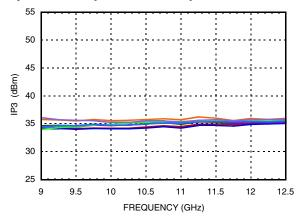


**RMS Phase Error vs. Temperature** 

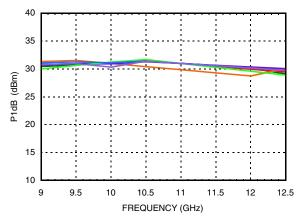


#### GaAs MMIC 6-BIT DIGITAL PHASE SHIFTER, 9 - 12.5 GHz

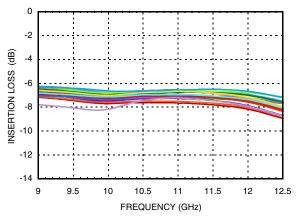
Input IP3, Major States Only



Input P1dB, Major States Only



Insertion Loss vs. Temperature, Major States Only



Information furnished by Analog Devices is believed to be accurate and reliable. However, no responsibility is assumed by Analog Devices for its use, nor for any infringements of patents or other rights of third parties that may result from its use. Specifications subject to change without notice. No license is granted by implication or otherwise under any patent or patent rights of Analog Devices. Trademarks and registered trademarks are the property of their respective owners.

For price, delivery, and to place orders: Analog Devices, Inc., One Technology Way, P.O. Box 9106, Norwood, MA 02062-9106 Phone: 781-329-4700 • Order online at www.analog.com Application Support: Phone: 1-800-ANALOG-D

Downloaded from Arrow.com.

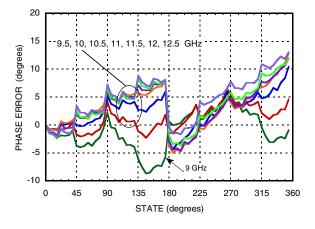


## HMC642ALC5

#### GaAs MMIC 6-BIT DIGITAL PHASE SHIFTER, 9 - 12.5 GHz



#### Phase Error vs. State



#### **Bias Voltage & Current**

Vdd	Idd
5.0	5.6mA
Vss	lss
-5.0	5.6mA

#### **Control Voltage**

State	Bias Condition	
Low (0)	Low (0) 0 to 0.2 Vdc	
High (1) Vdd ±0.2 Vdc @ 35 µA Typ.		

#### Absolute Maximum Ratings

29 dBm (T= +85 °C)
-0.2 to +12.5V
+0.2 to -12V
150 °C
190 °C/W
-65 to +150 °C
-40 to +85 °C
Class1A Passed 250V



#### ELECTROSTATIC SENSITIVE DEVICE OBSERVE HANDLING PRECAUTIONS

#### Truth Table

	Control Voltage Input					Phase Shift (Degrees)	
Bit 1	Bit 2	Bit 3	Bit 4	Bit 5	Bit 6	RFIN - RFOUT	
0	0	0	0	0	0	Reference*	
1	0	0	0	0	0	5.625	
0	1	0	0	0	0	11.25	
0	0	1	0	0	0	22.5	
0	0	0	1	0	0	45.0	
0	0	0	0	1	0	90.0	
0	0	0	0	0	1	180.0	
1	1	1	1	1	1	354.375	
Any combina	Any combination of the above states will provide a phase shift approximately equal to the sum of the bits selected.						
*Reference corresponds to monotonic setting							

Information furnished by Analog Devices is believed to be accurate and reliable. However, no responsibility is assumed by Analog Devices for its use, nor for any infringements of patents or other rights of third parties that may result from its use. Specifications subject to change without notice. No license is granted by implication or otherwise under any patent or patent rights of Analog Devices. Trademarks and registered trademarks are the property of their respective owners.

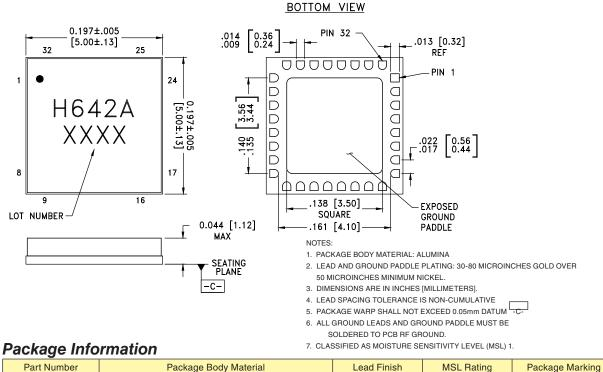
For price, delivery, and to place orders: Analog Devices, Inc., One Technology Way, P.O. Box 9106, Norwood, MA 02062-9106 Phone: 781-329-4700 • Order online at www.analog.com Application Support: Phone: 1-800-ANALOG-D



### GaAs MMIC 6-BIT DIGITAL PHASE SHIFTER, 9 - 12.5 GHz



#### Outline Drawing



Part Number	Package Body Material	Lead Finish	MSL Rating	Package Marking <sup>[2]</sup>
HMC642ALC5	Alumina White	Gold over Nickel	MSL3 <sup>[1]</sup>	H642A XXXX

[1] Max peak reflow temperature of 260 °C

[2] 4-Digit lot number XXXX

#### **Pin Descriptions**

Pin Number	Function	Description	Interface Schematic
1 - 4, 8,17 21 - 32	N/C	No connection required. These pins may be connected to RF/DC ground without affecting performance.	
5, 7, 18, 20	GND	These pins and exposed ground paddle must be connected to RF/DC ground.	
6	RFIN	This port is DC coupled and matched to 50 Ohms.	RFIN O
9 - 11, 13 - 15	BIT6, BIT5, BIT4, BIT3, BIT2, BIT1	Control Input. See truth table and control voltage tables.	
12	Vss	Voltage supply.	
16	Vdd	Voltage supply.	
19	RFOUT	This port is DC coupled and matched to 50 Ohms.	O RFOUT

Information furnished by Analog Devices is believed to be accurate and reliable. However, no responsibility is assumed by Analog Devices for its use, nor for any infringements of patents or other rights of third parties that may result from its use. Specifications subject to change without notice. No license is granted by implication or otherwise under any patent or patent rights of Analog Devices. Trademarks and registered trademarks are the property of their respective owners.

For price, delivery, and to place orders: Analog Devices, Inc., One Technology Way, P.O. Box 9106, Norwood, MA 02062-9106 Phone: 781-329-4700 • Order online at www.analog.com Application Support: Phone: 1-800-ANALOG-D

Downloaded from Arrow.com.

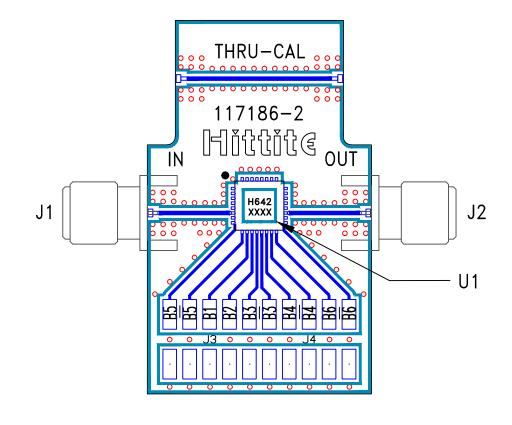


## HMC642ALC5

#### GaAs MMIC 6-BIT DIGITAL PHASE SHIFTER, 9 - 12.5 GHz



#### **Evaluation PCB**



#### List of Materials for Evaluation PCB EV1HMC642ALC5 [1][3]

Item	Description	
J1 - J2	PCB Mount SMA RF Connector	
J3 - J4	Molex Header 2mm	
U1	HMC642ALC5 6-Bit Digital Phase Shifter	
PCB [2]	117186 Evaluation PCB	

[1] Reference this number when ordering complete evaluation PCB

[2] Circuit Board Material: Rogers 4350

[3] Please refer to part's pin description and functional diagram for pin out assignments on evaluation board. The circuit board used in the final application should use RF circuit design techniques. Signal lines should have 50 ohm impedance while the package ground leads and exposed paddle should be connected directly to the ground plane similar to that shown. A sufficient number of via holes should be used to connect the top and bottom ground planes. The evaluation board should be mounted to an appropriate heat sink. The evaluation circuit board shown is available from Hittite upon request. PHASE SHIFTERS - DIGITAL - SMT

Information furnished by Analog Devices is believed to be accurate and reliable. However, no responsibility is assumed by Analog Devices for its use, nor for any infringements of patents or other rights of third parties that may result from its use. Specifications subject to change without notice. No license is granted by implication or otherwise under any patent or patent rights of Analog Devices. Trademarks and registered trademarks are the property of their respective owners.

For price, delivery, and to place orders: Analog Devices, Inc., One Technology Way, P.O. Box 9106, Norwood, MA 02062-9106 Phone: 781-329-4700 • Order online at www.analog.com Application Support: Phone: 1-800-ANALOG-D