
Vertical Top Entry Card Edge: 00-9159-BTB

General Description





KYOCERA AVX continues to develop unique connectors to fill the gap in the industrial market, specifically as it relates to low pin count requirements. The newest addition to KYOCERA AVX's broadening line of one piece card edge connectors is the 2p-6p top entry version which complements the bottom entry version released last year. This new configuration will allow small perpendicular daughter cards to be plugged in from the top side of the main board. The single connector option offers an alternative to the more traditional and costly two piece solution.

This small connector is packed with several key features that provide significant functionality in a broad range of robust industrial applications. The contact system is gold plated for enhanced reliability, signal integrity and full 2A/contact current rating. The PCB board opening is dual slotted to accept either a 0.8mm or 1.6mm thick daughter card within the same connector body.

APPLICATIONS

- · Provides a one piece connector solution for low pin count perpendicular PCB mating in industrial applications
- Facilitates easy plug ability for small module/ programming cards

FEATURES AND BENEFITS

- · Amp per contact current rating meets robust industrial application requirements
- · Removable pick and place cap supports robotic placement and SMT termination
- · Gold plated BeCu contact system for high reliability in harsh environments
- Accepts both 0.8mm and 1.6mm PCB's for added design options

ELECTRICAL

- · Current Rating: 2 Amps / Contact
- · Voltage Rating: 300 VAC

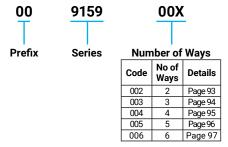
ENVIRONMENTAL

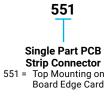
· Operating Temperature: -40°C to +125°C

MECHANICAL

- Insulator Material: Nylon UL94VO
- Contact Material: Beryllium Copper
- · Plating: Gold / Tin over Nickel
- **Durability 10 Cycles**

HOW TO ORDER





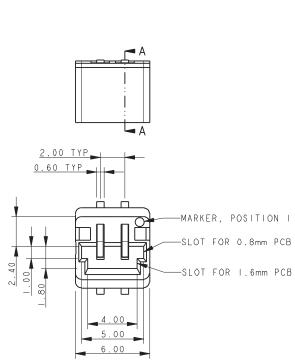


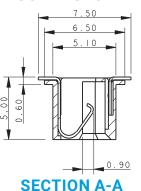


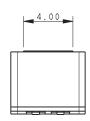


Certification: UL File #E90723

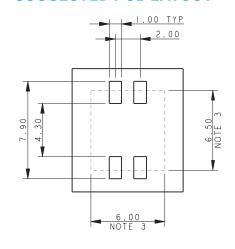


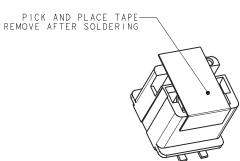




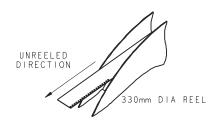


SUGGESTED PCB LAYOUT





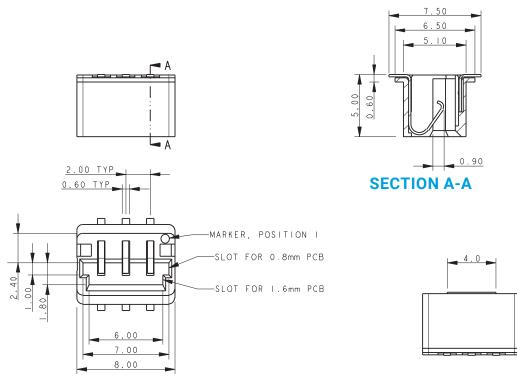
PACKING DETAILS



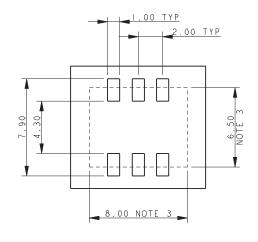
UNREELED DIRECTION 0 0 0 0 0 0 0 0 0 0 0 0 0 0 0 QUANTITY PER REEL 900

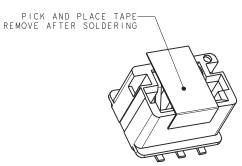
- 1. 5159-500 SERIES TOP MOUNTING EDGE CARD CONNECTOR, 1 WAY. FOR FURTHER DETAILS REFER TO PRODUCT SPECIFICATION 201-01-136 AND APPLICATION NOTES 201-01-137.
- 2. FOR MATING PCB EITHER 0.8MM OR 1.6MM THICK PCB. (DETAILS SAME AS 9159-500), REFER TO PAGE 98.
- 3. CONNECTOR OUTLINE.
- 4. ALL DIMENSIONS ±0.20 UNLESS TOLERANCE SPECIFIED.
- 5. INSULATOR: PA4T, GLASS FILLED, HALOGEN FREE, UL94 V-0, COLOR REFER TO PAGE 92.
- 6. CONTACT: COPPER ALLOY, NICKEL PLATED WITH GOLD FLASH ON NOSE AND TIN ON TAILS.
- 7. BRACKET: COPPER ALLOY, PLATING, TIN OVER NICKEL.
- 8. PACKING IN TAPE AND REEL, 900 PIECES PER REEL.
- 9. CONTACT TAILS COPLINARITY WITHIN 0.10.
- 10. UL PRODUCT REFERENCE E90723 (US AND CANADA).



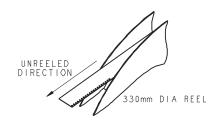


SUGGESTED PCB LAYOUT

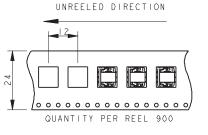




PACKING DETAILS



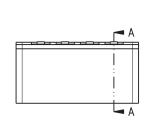
- 1. 5159-500 SERIES TOP MOUNTING EDGE CARD CONNECTOR, 3 WAY. FOR FURTHER DETAILS REFER TO PRODUCT SPECIFICATION 201-01-136 AND APPLICATION NOTES 201-01-137.
- FOR MATING PCB EITHER 0.8MM OR 1.6MM THICK PCB. (DETAILS SAME AS 9159-500), REFER TO PAGE 98.
- 3. CONNECTOR OUTLINE.
- 4. ALL DIMENSIONS ±0.20 UNLESS TOLERANCE SPECIFIED.
- 5. INSULATOR: PA4T, GLASS FILLED, HALOGEN FREE, UL94 V-0, COLOR REFER TO PAGE 92.
- 6. CONTACT: COPPER ALLOY, NICKEL PLATED WITH GOLD FLASH ON NOSE AND TIN ON TAILS.
- 7. BRACKET: COPPER ALLOY, PLATING, TIN OVER NICKEL.
- 8. PACKING IN TAPE AND REEL, 900 PIECES PER REEL.
- 9. CONTACT TAILS COPLINARITY WITHIN 0.10.
- 10. UL PRODUCT REFERENCE E90723 (US AND CANADA).

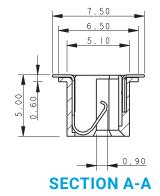


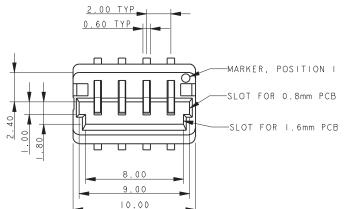


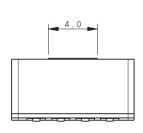
KYDCERa | The Important Information/Disclaimer is incorporated in the catalog where these specifications came from or available online at www.avx.com/disclaimer/ by reference and should be reviewed in full before placing any order



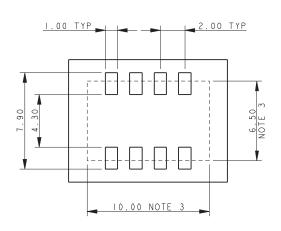


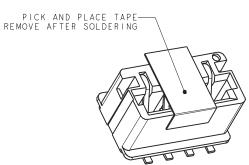







SUGGESTED PCB LAYOUT

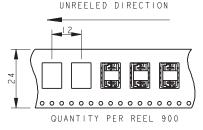




PACKING DETAILS



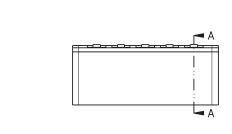
- 1. 5159-500 SERIES TOP MOUNTING EDGE CARD CONNECTOR, 1 WAY. FOR FURTHER DETAILS REFER TO PRODUCT SPECIFICATION 201-01-136 AND APPLICATION NOTES 201-01-137.
- 2. FOR MATING PCB EITHER 0.8MM OR 1.6MM THICK PCB. (DETAILS SAME AS 9159-500), REFER TO PAGE 98.
- 3. CONNECTOR OUTLINE.
- 4. ALL DIMENSIONS ±0.20 UNLESS TOLERANCE SPECIFIED.
- 5. INSULATOR: PA4T, GLASS FILLED, HALOGEN FREE, UL94 V-0, COLOR REFER TO PAGE 92.
- 6. CONTACT: COPPER ALLOY, NICKEL PLATED WITH GOLD FLASH ON NOSE AND TIN ON TAILS.
- 7. BRACKET: COPPER ALLOY, PLATING, TIN OVER NICKEL.
- 8. PACKING IN TAPE AND REEL, 900 PIECES PER REEL. CONTACT TAILS COPLINARITY WITHIN
- 9. UL PRODUCT REFERENCE E90723 (US AND CANADA).

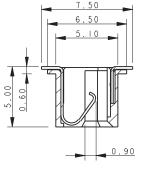


KYDCER3 | The Important Information/Disclaimer is incorporated in the catalog where these specifications came from or available online at www.avx.com/disclaimer/ by reference and should be reviewed in full before placing any order.

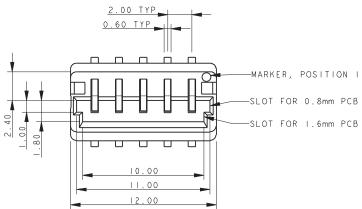
96

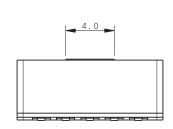




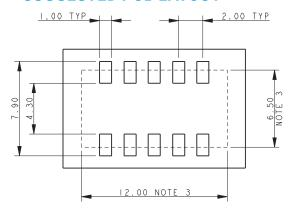


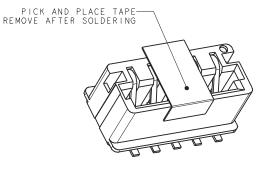
SECTION A-A






SUGGESTED PCB LAYOUT





PACKING DETAILS

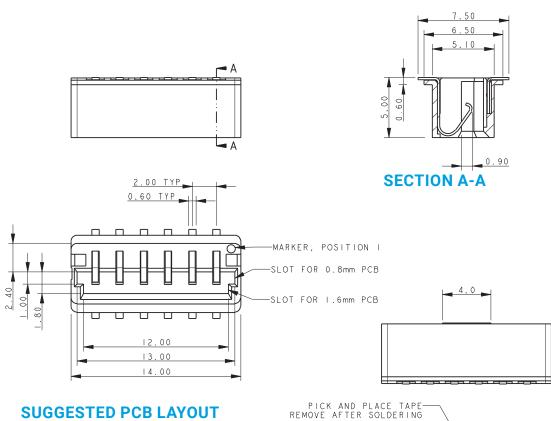


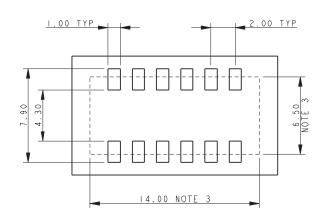
0000000000 0 0

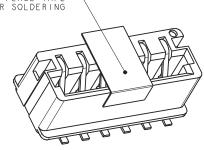
QUANTITY PER REEL 900

- 1. 5159-500 SERIES TOP MOUNTING EDGE CARD CONNECTOR, 5 WAY, FOR FURTHER DETAILS REFER TO PRODUCT SPECIFICATION 201-01-136 AND APPLICATION NOTES 201-01-137.
- FOR MATING PCB EITHER 0.8MM OR 1.6MM THICK PCB. (DETAILS SAME AS 9159-500), REFER TO PAGE 98.
- 3. CONNECTOR OUTLINE.
- 4. ALL DIMENSIONS ±0.20 UNLESS TOLERANCE SPECIFIED.
- 5. INSULATOR: PA4T, GLASS FILLED, HALOGEN FREE, UL94 V-0, COLOR REFER TO PAGE 92.
- CONTACT: COPPER ALLOY, NICKEL PLATED WITH GOLD FLASH ON NOSE AND TIN ON TAILS.
- 7. BRACKET: COPPER ALLOY, PLATING, TIN OVER NICKEL.
- PACKING IN TAPE AND REEL, 900 PIECES PER REEL.
- CONTACT TAILS COPLINARITY WITHIN 0.10.
- 10. UL PRODUCT REFERENCE E90723 (US AND CANADA).





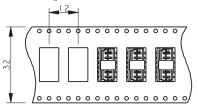




PACKING DETAILS



UNREELED DIRECTION



QUANTITY PER REEL 900

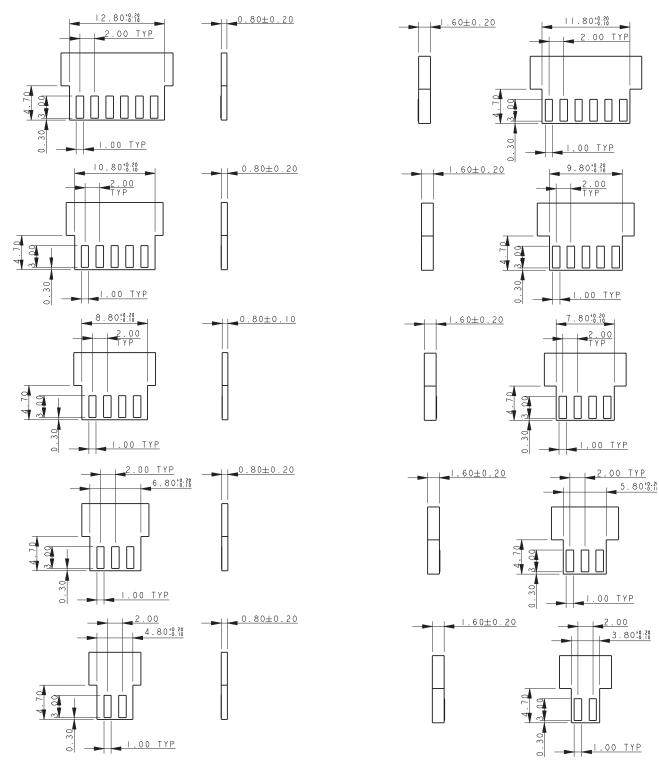
- 1. 5159-500 SERIES TOP MOUNTING EDGE CARD CONNECTOR, 6 WAY. FOR FURTHER DETAILS REFER TO PRODUCT SPECIFICATION 201-01-136 AND APPLICATION NOTES 201-01-137.
- 2. FOR MATING PCB EITHER 0.8MM OR 1.6MM THICK PCB. (DETAILS SAME AS 9159-500), REFER TO PAGE 98.
- 3. CONNECTOR OUTLINE.
- 4. ALL DIMENSIONS ±0.20 UNLESS TOLERANCE SPECIFIED.
- 5. INSULATOR: PA4T, GLASS FILLED, HALOGEN FREE, UL94 V-0, COLOR REFER TO PAGE 92.
- 6. CONTACT: COPPER ALLOY, NICKEL PLATED WITH GOLD FLASH ON NOSE AND TIN ON TAILS.
- BRACKET: COPPER ALLOY, PLATING, TIN OVER NICKEL.
- 8. PACKING IN TAPE AND REEL, 900 PIECES PER REEL.
- 9. CONTACT TAILS COPLINARITY WITHIN 0.10.
- 10. UL PRODUCT REFERENCE E90723 (US AND CANADA).

Vertical Top Entry Card Edge: 00-9159-BTB





TOP MOUNTING EDGE CARD CONNECTOR - MATING PCB



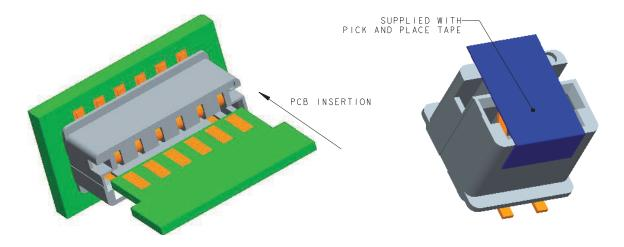
NOTES:

- 1. CORRECT DIMENSION FOR EITHER 0.80MM OR 1.60MM PCB THICKNESS MUST BE USED.
- THICKNESS OF PCB INCLUDES ALL LAYERS INCLUDING COPPER AND PLATING.
- PADS TO BE PLATED GOLD OVER NICKEL UNDERCOAT.
- GENERAL TOLERANCE ±0.10 UNLESS STATED.



TOP MOUNTING EDGE CARD CONNECTOR ASSEMBLY

CONNECTOR/PCB ASSEMBLY CONNECTOR/PCB 0.8MM MATING PCB ASSEMBLY



- 1. 9159-500 SERIES TOP MOUNTING EDGE CARD CONNECTOR.
- 2. FOR MATING PCB EITHER 0.8MM OR 1.6MM THICK. REFER TO PAGE 98 FOR MATING PCB DETAILS.
- 3. CONNECTOR SURFACE MOUNTING ON PCB.
- 4. PAD DETAILS ON THE MATING PCB ALLOW CONTACT TO BE MADE IN ANY POSITION FORM THE STOP FACE UP TO 1MM FROM THE STOP FACE.
- 5. GENERAL TOLERANCE ±0.20 UNLESS STATED.